
#### **VIKTORIJA ABOLINA**

Assistant Deputy Director for Neighborhood Planning Boston Planning & Development Agency





# **IMAGINE BOSTON 2030** September 2015 – July 2017















Climate Ready Boston

Waterfront

Planning **Process** 

Go Boston 2030

**BuildBPS** 

Boston Creates

Greenovate Boston

**Boston's Way** 

Home

**Open Space** Plan

> **Economic** Inclusion + Equity Agenda

Strategic Planning Areas

**Vision Zero** 

IMAGINE **BOSTON** 2030

Small

**Business** 

Plan

Strong Schools, **Strong Boston** 

Boston's

Workforce

Age-Friendly Boston

Housing a Changing City


Health in all Policies

Capital Plan

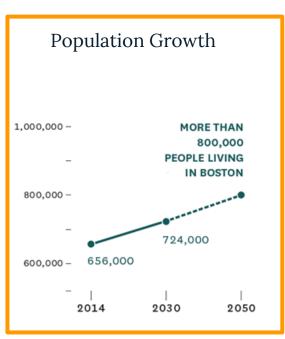


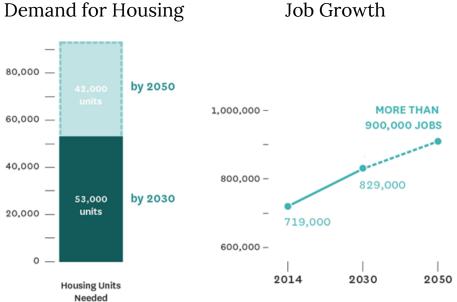











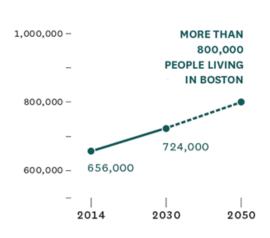


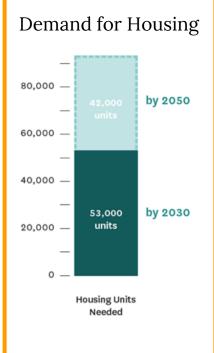
# Demand for work space

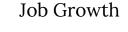


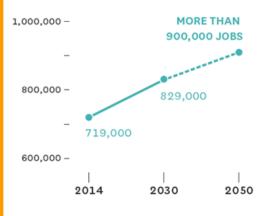


## Population Growth

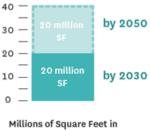






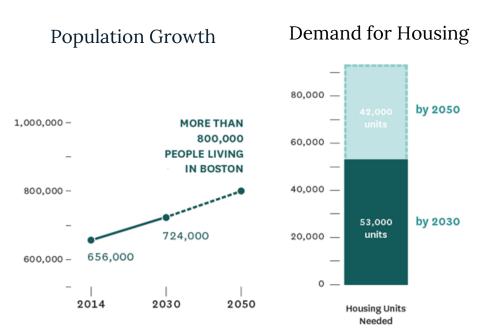


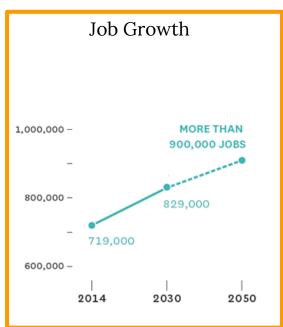
# Demand for work space




Commercial Real Estate



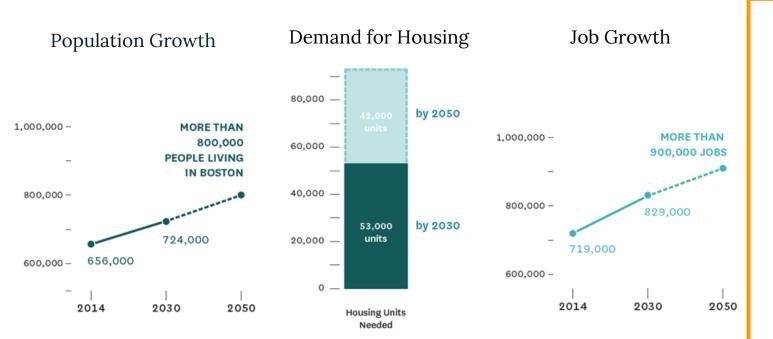





# Demand for work space







# Demand for work space





## **Imagine Boston 2030**


#### 15,000 voices guided Imagine Boston 2030

Today, Boston is in a uniquely powerful position to make our city more affordable, equitable, connected, and resilient. We will seize this moment to guide our growth to support our dynamic economy, connect more residents to opportunity, create vibrant neighborhoods, and continue our legacy as a thriving waterfront city.

#### Context page 54

Boston responds to its strengths and challenges, including:


Productive Economy People who work in Boston generate \$278 in incremental productivity each year.



Affordability Median household income is the same as the nation, but homes are two-and-ahalf times as expensive.



A Growing Population Boston grew twice as fast as the nation between 2010 and 2014.



Inequality There is a stark wealth gap between whites and people of color.



Changing Climate As soon as the 2070s, more than \$80 billion of property value will be



Transformative Technology Technology is changing how we work, live, and get around.



#### The Opportunity of Growth

#### page 108

Boston is guiding growth to create new places to live and work, improve quality of life, and increase affordability.

- Boston is projected to reach a population of 724,000 by 2030 and 801,000 by 2050. up from 656,000 in 2014.
- Boston is expected to have 829,000 workers by 2030 and more than 900,000 jobs by 2050, up from 719,000 in 2014.

#### Taking Action page 136

Boston identifies physical locations where integrated growth, enhancement and preservation will respond to opportunities and challenges. →

#### Initiatives page 298

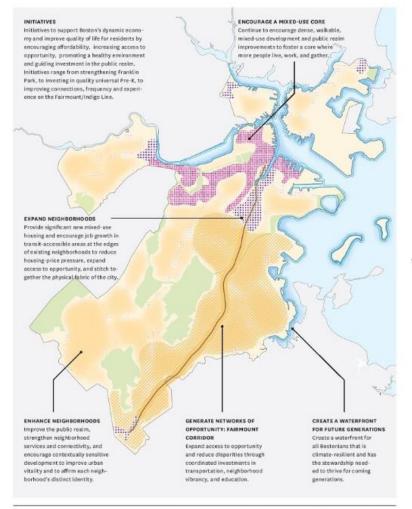
Boston outlines programs, policies, and investments to support each of the action

- Housing
- + Open Space
- Health & Safety > Transportation
- Education
- > Technology
- > Economy
- > Arts & Culture
- Energy &
- > Land Use &
- Environment
- Planning

#### Next Steps page 399

Boston will implement the plan by:

- Building partnerships with the public, private and non-profit sectors
- Identifying and coordinating funding sources
- Testing new policies through pilots
- Setting metrics to measure success



**Executive Summary** 

The Opportunity of Growth

Context

Initiatives

Next Steps

## **Imagine Boston 2030**


#### 15,000 voices guided Imagine Boston 2030

Today, Boston is in a uniquely powerful position to make our city more affordable, equitable, connected, and resilient. We will seize this moment to guide our growth to support our dynamic economy, connect more residents to opportunity, create vibrant neighborhoods, and continue our legacy as a thriving waterfront city.

#### Context page 54

Boston responds to its strengths and challenges, including:


Productive Economy People who work in Boston generate \$278 in incremental productivity each year.



Affordability Median household income is the same as the nation, but homes are two-and-ahalf times as expensive.



A Growing Population Boston grew twice as fast as the nation between 2010 and 2014.



Changing Climate As soon as the 2070s, more than \$80 billion of property value will be exposed to flooding.



Inequality There is a stark wealth gap between whites and people of color.



MICHAN NET WORTH BY RACE

Transformative Technology Technology is changing how we work, live, and get around.



#### The Opportunity of Growth

#### page 108

Boston is guiding growth to create new places to live and work, improve quality of life, and increase affordability.

- Boston is projected to reach a population of 724,000 by 2030 and 801,000 by 2050, up from 656,000 in 2014.
- Boston is expected to have 829,000 workers by 2030 and more than 900,000 jobs by 2050, up from 719,000 in 2014.

#### Taking Action page 136

Boston identifies physical locations where integrated growth, enhancement and preservation will respond to opportunities and challenges. >

#### Initiatives page 288

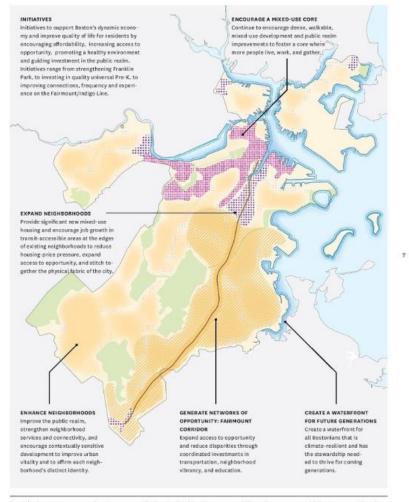
Boston outlines programs, policies, and investments to support each of the action areas.

- Housing
- > Open Space
- 1 Open Space
- > Education
- Health & Safety Transportation
- , concurrent
- \* Technology
- > Economy
- recumotogy
- › Energy &
- Arts & Culture
  Land Hea 8
- Energy & Environment
- > Land Use & Planning

#### Next Steps page 399

Boston will implement the plan by:

- Building partnerships with the public, private and non-profit sectors
- Identifying and coordinating funding sources
  Testing new policies through pilots
- > Setting metrics to measure success



Imagine Boston 2030 Executive Summary Context The Opportunity of Growth Taking Action Initiatives Next Steps

# **Imagine Boston 2030**


#### 15,000 voices guided Imagine Boston 2030

Today, Boston is in a uniquely powerful position to make our city more affordable, equitable, connected, and resilient. We will seize this moment to guide our growth to support our dynamic economy, connect more residents to opportunity, create vibrant neighborhoods, and continue our legacy as a thriving waterfront city.

#### Context page 54

Boston responds to its strengths and challenges, including:


Productive Economy People who work in Boston generate \$278 in incremental productivity each year.



Affordability Median household income is the same as the nation, but homes are two-and-ahalf times as expensive.



A Growing Population Boston grew twice as fast as the nation between 2010 and 2014.



Transformative Technology Technology is



Inequality There is a stark wealth gap

more than \$80 billion of property value will be exposed to flooding.

Changing Climate As soon as the 2070s.



changing how we work, live, and get around.



#### The Opportunity of Growth

#### page 108

Boston is guiding growth to create new places to live and work, improve quality of life, and increase affordability.

- > Boston is projected to reach a population of 724,000 by 2030 and 801,000 by 2050. up from 656,000 in 2014.
- > Boston is expected to have 829,000 workers by 2030 and more than 900,000 jobs by 2050, up from 719,000 in 2014.

#### Taking Action page 136

Boston identifies physical locations where integrated growth, enhancement and preservation will respond to opportunities and challenges. →

#### Initiatives page 288

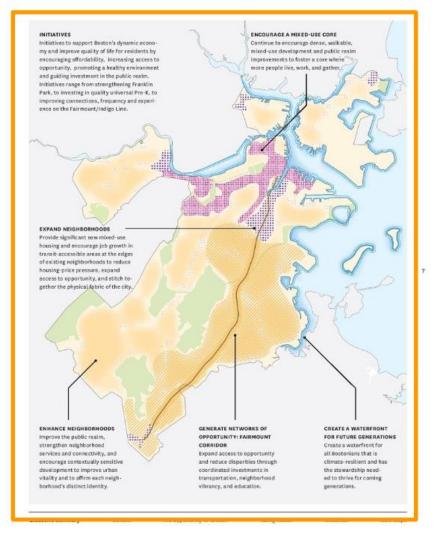
Boston outlines programs, policies, and investments to support each of the action areas.

- > Housing
- + Open Space
- Health & Safety > Transportation ▶ Education
  - > Technology
- > Economy
- + Arts & Culture
- > Energy &
- Environment
- + Land Use & Planning

#### Next Steps page 399

Boston will implement the plan by:

- · Building partnerships with the public, private and non-profit sectors
- · Identifying and coordinating funding sources
- > Testing new policies through pilots
- > Setting metrics to measure success



# **Taking Action**



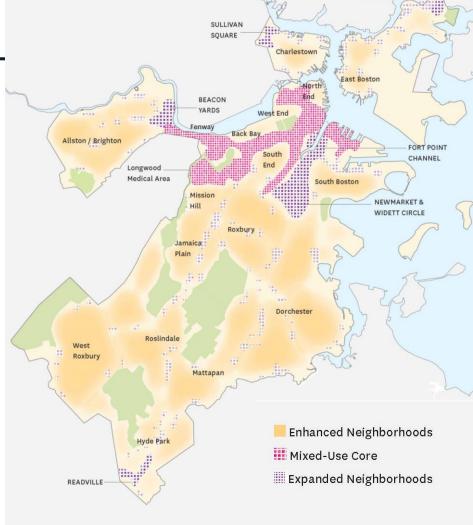
**Enhance Neighborhoods** 

Encourage a Mixed-use Core

Expand Neighborhoods

Create a Waterfront for Future Generations

Generate Networks of Opportunity



# **Enhance Neighborhoods**



- Housing affordability
- Neighborhood character
- Contextually-sensitive development
- Job access
- Transportation connections
- Amenities for everyday needs
- Community gathering spaces
- Public spaces for all ages



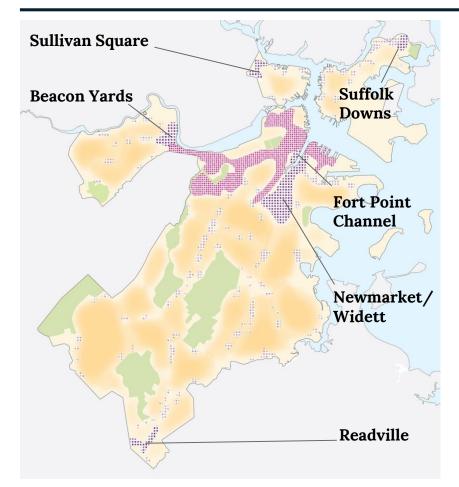
# **Encourage a Mixed-Use Core**



- Job growth
- Housing growth
- Destination creation
- Historic architecture preservation
- Development that responds to existing context
- Resources for a growing population
- Development that prepares for climate change



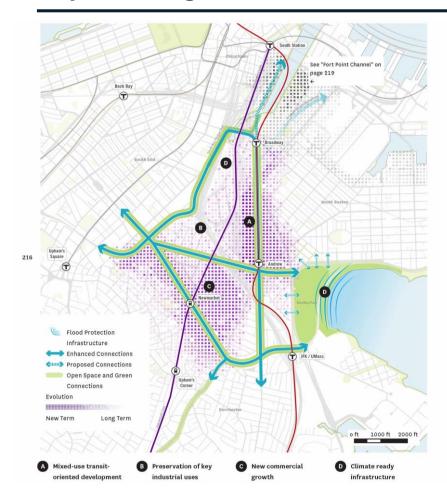
# **Expand Neighborhoods**



- Encourage mixed-use, mixed-income housing growth
- Encourage job growth
- Support industrial uses
- Prepare for climate change
- Improve transportation connections
- Invest in public realm & open space
- Coordinate planning and piloting policies
- Encourage contextually sensitive development
- Guide proactive infrastructure investment and leverage development value



# **Expand Neighborhoods**



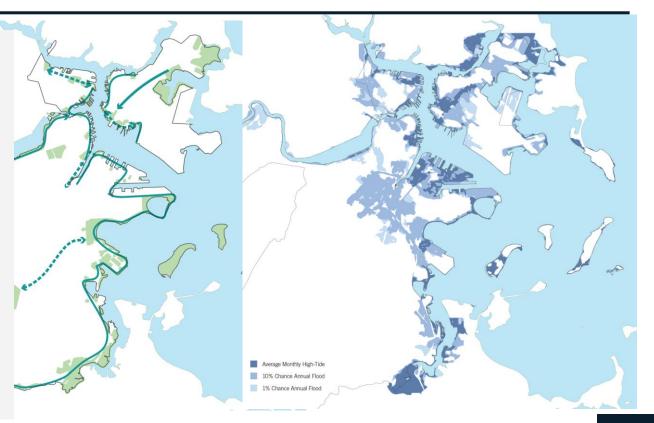


PLAN: South Boston, Dorchester Avenue Conceptual Buildout



## Create a Waterfront for Future Generations

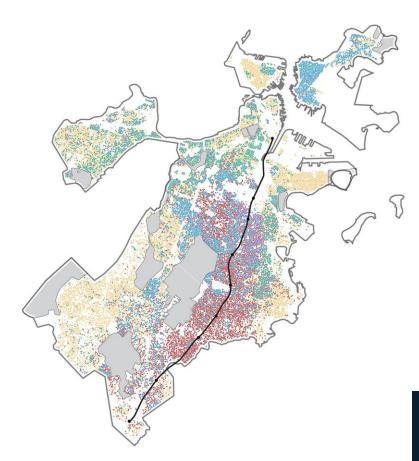
- Active waterfront
- Connections to the water
- Economic opportunity
- A Climate-Resilient
  Waterfront
- Climate change preparation
- Environmental quality
- A Waterfront with Strong Stewardship
- Sustainable funding structures
- Collaborative planning





# **Generate Networks of Opportunity**

- Anti-displacement policy
- Funding mechanisms
- Quality Pre-K and 21<sup>st</sup> century school facilities
- Fairmount/Indigo Line improvements
- Investment and density around station areas
- Transportation connections to quality jobs
- Franklin Park investments
- Active, green corridor along Columbia Road





# **Implementation**

PLAN: Charlestown

PLAN: Downtown

PLAN: Dudley Square

PLAN: East Boston

PLAN: Glover's Corner

PLAN: JP/Rox

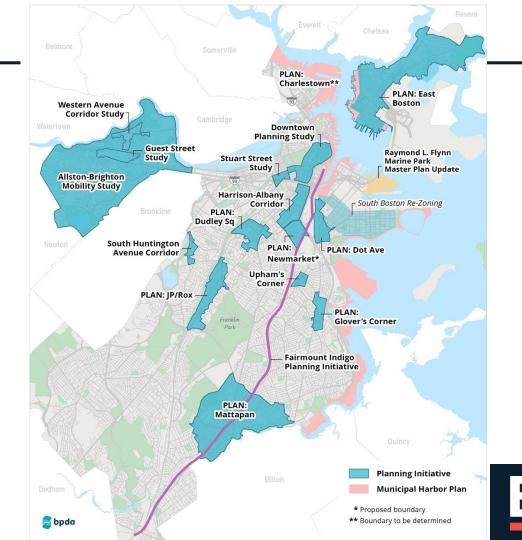
PLAN: Mattapan

PLAN: Newmarket

PLAN: South Boston, Dorchester Ave

Allston-Brighton Mobility Study

Upham's Corner Implementation





# Thank you.