

# MULTIPURPOSE ACADEMIC BUILDING

# WENTWORTH INSTITUTE OF TECHNOLOGY BOSTON CIVIC DESIGN COMMISSION BRIEFING PACKAGE 02/07/2017

# **PROJECT DESCRIPTION**

### 1. PROJECT TEAM

### Proponent

Trustees of Wentworth Institute of Technology 550 Huntington Ave Boston, MA 02115 Contact: David A. Wahlstrom, Vice President for Business Phone: (617) 989-4552 E-mail: wahlstromd@wit.edu

### **Project Manager**

STV/DPM One Gateway Center, Suite 951 Newton, MA 02458 Contact: Timothy Singleton, Senior Project Manager Phone: (617) 614-9345 E-mail: timothy.singleton@stvinc.com

### **Construction Manager**

Gilbane Building Company 10 Channel Center Street, Suite 100 Boston, MA 02210 Contact: Kevin A. Cooke, Senior Project Executive Phone: (617) 478-3349 E-mail: kcooke@gilbaneco.com

### **Planning/Environmental Consultant**

Fort Point Associates, Inc. 31 State Street, 3rd Floor Boston, MA 02109 Contact: Judith Kohn, RLA, Vice President Phone: (617) 357-7044 x211 E-mail: jkohn@fpa-inc.com

### **Civil Engineering**

Nitsch Engineering 186 Lincoln Street, Suite 200 Boston, MA 02111 Contact: John Schmid, Senior Project Manager Phone: (617) 338-0063 E-mail: jschmid@nitscheng.com

### Architect

Leers Weinzapfel Associates Architects 75 Kneeland Street Boston, MA 02111 Contact: Tom S. Chung, Principal Phone: (617) 423-5711 x240 E-mail: tschung@lwa-architects.com

### Landscape Architect

Ground, Inc. 6 Carlton Street Somerville, MA 02143 Contact: Shauna Gillies-Smith Phone: (617) 718-0889 E-mail: sgs@groundinc.com

### **Sustainability Consultant**

Atelier Ten 195 Church Street New Haven, CT 06510 Contact: Marta Bouchard Phone: (203) 777 1400 x207 (212) 254 4500 x261 Email: Marta.Bouchard@atelierten.com

### Land Surveyors

Feldman Land Surveyors 112 Shawmut Avenue Boston, MA 02118 Contact: Michael Feldman Phone: (617) 357-9740 x258 E-mail: mfeldman@feldmansurveyors.com

### **Geotechnical Consultant**

McPhail Associates, LLC 2269 Massachusetts Ave. Cambridge, MA 02140 Contact: Jonathan Patch Phone: (617) 868-1420 x316 E-mail: JWP@mcphailgeo.com

### **Transportation Consultant**

VHB 99 High Street, 10th Floor Boston, MA 02110 Contact: Sean Manning, Principal Phone: (617) 728-7777 E-mail: smanning@VHB.com

### Attorney

Goodwin Procter LLP 100 Northern Avenue Boston, MA 02210 Contact: Jennifer Schultz Phone: (617) 570-8215 E-mail: JSchultz@goodwinlaw.com

### **Government Community Relations**

Edward M. King & Associates 8 Porters Cove Road Hingham, MA 02043 Phone: (617) 773-0373 E-mail: King.EdwardM@gmail.com

### 2. INTRODUCTION

Wentworth Institute of Technology proposes to construct a Multipurpose Academic Building (MpA) designed to meet the next evolution in the collegiate study of several engineering disciplines. It will provide modern academic space for Wentworth' s existing student body and will enhance the campus experience in a new "state-of-the-art" building.

The new four-story building, approximately 64 feet in height and approximately 69,000 gross square feet, will contain laboratories, group meeting space, offices, and support/storage space on upper floors, and a first-floor maker space, manufacturing, and gathering space intended to invite the campus population to experience first-hand Wentworth' s engineering capabilities and teachings. The MpA Building will accommodate Wentworth' s transition from providing engineering technology programs to engineering and innovation programs, such as a new biological engineering program. This transition requires new and different teaching and learning spaces and configurations that will promote more collaboration and interdisciplinary approaches to the curriculum. The Project, which is a response to the evolution of engineering education at Wentworth, is intended to meet the needs of the existing student body, and is not driven by, or expected to result in, a measurable increase in enrollment.

The Project will be located at the center of the Wentworth campus on the eastern edge of the Academic Quadrangle situated between Watson Hall and the Nelson Recreation Center on Parker Street, across from the Annex Complex. The Site is approximately 0.8 acres (33,268 square feet) and currently contains three existing outdoor tennis courts.

An Expanded Project Notification has been submitted by Wentworth Institute of Technology in accordance with Article 80B of the Boston Zoning Code. The purpose of the filing is to commence Large Project Review under Article 80B and to attest to the project's consistency with a proposed amendment to Wentworth's current Institutional Master Plan as described in the companion Institutional Master Plan Notification Form to be approved by the Boston Planning & Redevelopment Agency and the Boston Zoning Commission. Engaging public outreach has always been a central tenet of Wentworth's planning and project development process. Wentworth is committed to continuing that outreach with the BPDA/Wentworth Community Task Force which includes representatives from nearby institutional, community, and civic organizations. In addition to the neighborhood input provided by the Task Force, the Article 80 Large Project Review process provides opportunity for further public review and comment on the Project.

### 3. EXISTING SITE AND CONTEXT

The Project will be located at the center of the Wentworth campus on the eastern edge of the Quad. The Project will be constructed on a site comprised of approximately 0.8 acres, and directly abuts Watson Hall, the Nelson Recreation Center, and the Quad, and also fronts on Parker Street, across from the Annex Complex. Wentworth owns the Site, which is presently comprised of three tennis courts, a paved area and open-air bicycle racks. The Project will be sited to take advantage of the recently constructed Wentworth pedestrian path (the "Pike"), which connects the Annex Complex to the Wentworth Campus, and to form the fourth built edge to the Quad.

The site on the Wentworth Campus is in an urban setting with various density and building heights ranging from high-rises and large institutional buildings along Huntington Avenue to smaller, residential buildings in the Mission Hill and Fenway neighborhoods. Within the Wentworth Campus, immediately adjacent to the Site, there are mid-scale academic buildings ranging from three stories to four stories in height. Building materials of the adjacent buildings range from the light colored brick features of the earliest Wentworth Campus buildings dating from the early 1900s, to concrete and precast concrete structures on the west side of Parker Street built during the late 1960s. Red-brick buildings are located across Parker Street in the immediate Site locus. Parker Street is an important spine that connects the Wentworth Campus to the city of Boston and the adjacent Mission Hill and Fenway neighborhoods.

### 4. **BUILDING PROGRAM**

As a result of curriculum changes at Wentworth, a need has been identified for a single academic building to house a number of interrelated disciplines, including the new biological engineering program. The programming of the new building is intended to meet the requirements of the various and evolving engineering disciplines both through the more open physical layout of the learning and collaboration spaces, and also with the ground floor gathering and presentation spaces. The program defines space for larger state-of-the-art equipment and technology within the lab spaces. The more open collaboration spaces will be able to physically accommodate mixed project teams comprised of, for example, architecture, civil engineering, structural engineering, and construction management students. These teams will work together in an interdisciplinary manner much the way they will in their future professional roles. Wentworth' s current, generally compact, classroom set-ups and spread of disciplines among multiple buildings does not provide or foster the type of interdisciplinary collaboration the MpA Building will provide. In addition, the new larger lab spaces in the MpA Building will allow current students to expand their learning experiences beyond the curriculum that Wentworth is presently able to offer in its smaller and more traditional academic buildings.

The Project program is comprised of open collaboration spaces, teaching laboratories and support spaces, project rooms, maker-spaces for Civil Engineering, Biological Engineering, Biomedical Engineering, Mechanical Engineering, and EPIC/Accelerate Programs, and offices and conference rooms to support these programs.

Level	Uses	Floor Area	Gross Floor Area <sup>1</sup>
Basement	Mechanical, Storage	5,000	N/A
Ground Floor	Lobby, Maker Spaces and Shops, Project Rooms, Offices	16,460	16,460
Second Floor	Offices, Conference Rooms, Study Lounges, Labs, Lab Support	17,283	17,283
Third Floor	Offices, Conference Rooms, Study Lounges, Labs, Lab Support	17,763	17,763
Fourth Floor	Offices, Conference Rooms, Study Lounges, Labs, Lab Support, Future Growth Space	17,494	17,494
Roof Area	Mechanical Penthouse	3,012	N/A
Total	i	77,012	69,000

### 5. URBAN AND ARCHITECTURAL DESIGN GOALS

The following elements are important in fulfilling Wentworth' s aspirations for the new academic building as well as enhancing and strengthening the public realm.

### Scale

The height, massing, and positioning of the new building should be consistent with existing buildings along Parker Street and with the Quad.

### Define the Street and Quad

The position and alignment of the new building should provide a generous street side public plaza and Quad side definition of the main campus space.

### Gateway

Strengthen the Pike to connect the campus across Parker Street. Create a campus gateway with entries on Parker and the Quad adjacent to the Pike. Enhance site porosity with a secondary passage between the building and Watson.

### Showcase

Express the forward looking vision for the building' s program. Create a transparent and inviting ground floor with activities open to the campus and community. Open the upper laboratories to Parker Street and the Quad to put science and engineering on display.

## 6. BUILDING MASSING AND ORGANIZATION

The building massing fits into the Wentworth four story scale and height. This matches the main buildings facing the quad – Wentworth, Dodd and Williston Halls as well as the student Center, Beatty Hall. This creates a uniformly scaled and more formal central quad for the campus. The building is set back from the street a minimum of 35 feet, slightly further than its neighbors, appropriate for the gateway to the Pike. The south is a tree lined 32 feet at the tightest point and the north path adjacent to Watson Hall is 28 feet wide.

The first floor is the showcase for the neighborhood and the Institute – a series of open glazed spaces including a multipurpose entry, lecture and gallery area, a manufacturing lab and an ideation space called Accelerate. A seating tier is integrated with the stair as it ascends to the second floor. This can be used for seating for lectures or informal gathering. The upper three floors, all similar in organization, are offices on the south façade and labs facing east and west. Part of the top floor is shell space for future growth. This organization forms a "C" around the building core of circulation, building support and lab prep areas.

### 7. BUILDING MATERIALS AND SUSTAINABILITY

As a showcase of activity at the Institute, this building is as open as possible, with glass facades under a cantilever of the second floor. The upper 3 floors, the east and west facades that house the labs are enclosed in curtain wall with vertical sun shading elements that shade the sun and provide scale to the façade. The mechanical systems are sized to incorporate the energy reducing effect of these vertical sunshades.

A light perforated metal veil covers the south and north facades that unites the building masses and provides some shading on the south facing offices. The veil pulls away from the building to further shade and reduce glare at the heavily used public entry and gallery. It billows out to cover the north facing study areas. Despite the openness of the building facades, the building is roughly 44% glass, 56% solid wall.

The site grading raises the building finished floor approximately one foot above the public sidewalk level, helping to protect the building from water inundation during extreme events.

### 8. LANDSCAPE

The design of the landscape and streetscape for the MpA Building is intended to improve and enhance the overall experience and character of the Wentworth campus while facilitating student activity and programming.

The public realm planned to surround the MpA Building will be designed to improve student movement and extend the indoor building program on all four sides. The landscape will provide informal gathering areas to foster interaction and collaboration between students, faculty and staff members.

Circulation into the MpA Building and around it will be greatly enhanced with widened walkway areas. Along Parker Street, the open circulation space will be expanded and will become a welcoming entry to the building as well as a gathering area partially sheltered by a 10 foot overhang. The "pocket plaza" will include planting of small trees and groundcover as well as sculptural seatwalls responding to the angular movements of the building's "veil". Planting and seating benches have been located strategically to achieve MAAB compliant movement to the building's entries and social spaces. All improvements will be on Wentworth property; the existing City of Boston sidewalk will be maintained.

The walkway along the south side of the building - the Pike - has been kept relatively open for easy movement and clear visibility into and out of the building. In contrast, the western edge of the Pike has been enhanced with additional green space, tree planting, and seating, thus increasing the tree canopy and providing for moments of pause.

The area between the MpA Building and Watson Hall will provide a new pedestrian connection from Parker Street to the Quad, as well as opportunities for outdoor work space. This area has been designed with a simple planting of trees in tree grates, keeping it intentionally open for flexible movement and outdoor work and display space.

To the west the MpA building opens up to the green Quad. This location is anticipated to be one of casual outdoor gathering as well as a place for special activities such as outdoor dining events. Seating is provided through both fixed sculptural seating and moveable tables and chairs.

New tree planting throughout will enhance the urban tree canopy, providing shade in the summer and seasonal interest without inhibiting pedestrian movement. Paving material will be a combination of porous pavers and cast in place concrete. Custom seating will be constructed with precast concrete and durable wood elements.

Many of the landscape initiatives will enhance the site sustainability and resiliency of the project. The current site is a tennis court that is entirely impermeable at the same level as the sidewalk. The landscape surfaces will be primarily permeable to help with storm water management. Because the site is located within the Groundwater Conservation Overlay District, a subsurface water recharge system will be included as well as filtration for phosphate. The project will also increase the net tree canopy over time. Currently there are 5 shade trees on the site that will be removed due to construction, several of them mature. The new design will replace these trees with approximately 10 new shade trees as well as several flowering understory trees and increased groundcover. Planting will be selected to be low maintenance, low water intensive, and primarily native or adapted.

The landscape associated with the MpA building will expand circulation, create new gathering areas, and add tree planting and specialty seating. The resultant design will build upon current campus qualities, such as the Pike and the Quad, while improving connections and pedestrian circulation, as well as provide out-door social and learning opportunities.

### 9. PARKING AND ACCESS

The Project does not require additional parking spaces and will not create an increased demand for parking. No new loading docks are required for service deliveries. Users of the MpA Building are expected to use the currently available existing modes of transportation. Pedestrian access into the MpA Building will be through two main entries located adjacent to the Pike, one facing Parker Street and one facing the Quad. Deliveries for the MpA Building purposes will arrive at a central shipping/receiving location on campus, and will then be sent to the MpA Building entrance that faces Watson Hall. Supplemental access through the building will be provided at other entrances. The MpA Building will utilize the existing driveway in the East Lot on the north side of Watson Hall.

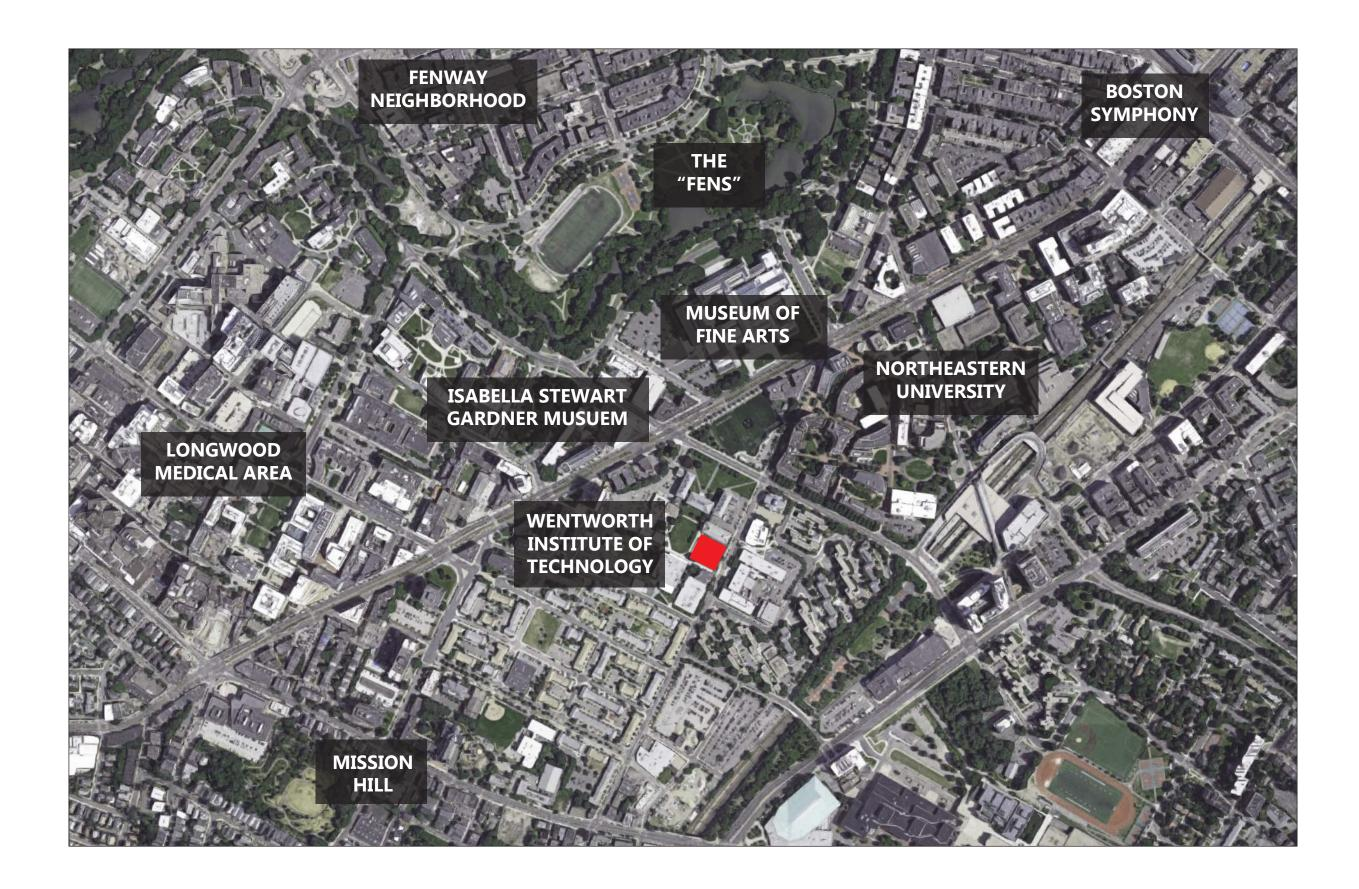
### **10. CONSISTENCY WITH ZONING REGULATIONS AND ORDINANCES**

The Site is located in the Wentworth Institute of Technology Institutional Subdistrict within the Mission Hill Neighborhood District. The Site is located within Wentworth' s Institutional Master Plan Area and the Groundwater Conservation Overlay District.

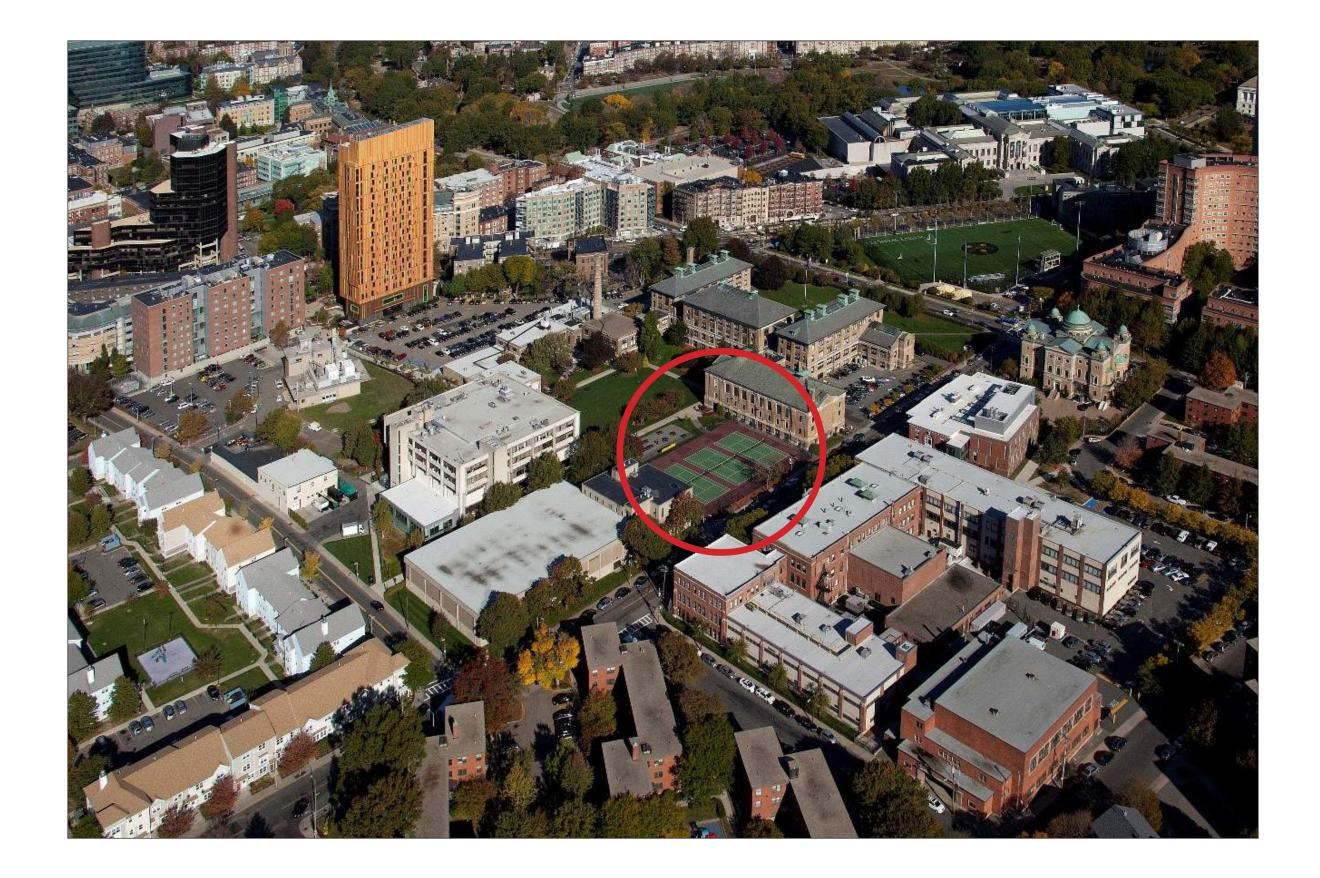
According to Section 59-26, any Proposed Institutional Project for the erection of any structure that is to be used or occupied for an Institutional Use shall be consistent with an approved Institutional Master Plan, subject to certain exemptions not applicable to the Project. Wentworth is filing concurrently with its PNF an IMPNF to amend its IMP for approval by the BPDA and the Zoning Commission. Under Section 80D-11 of the Zoning Code, after the Project receives from BPDA a certification of consistency with the amended IMP and a certification of compliance with Article 80B' s Large Project Review requirements, the Project is deemed to be in compliance with the use, dimensional, parking, and loading requirements of the underlying zoning, including special purpose overlay districts established under Section 3-1A of the Zoning Code, notwithstanding any provision of the underlying zoning to the contrary and without the requirement for further zoning relief.

### **11. COMPLIANCE WITH THE INSTITUTIONAL MASTER PLAN**

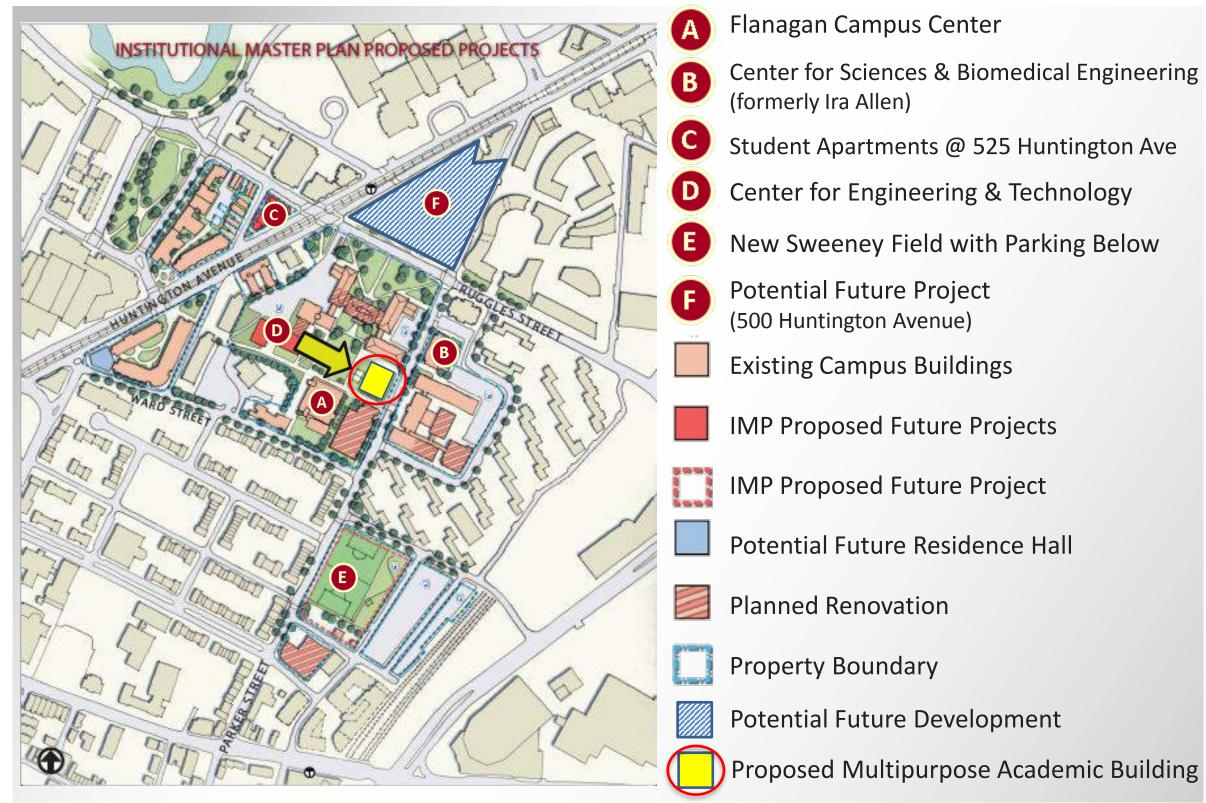
The Project is a modification and relocation of a project described in the IMP as a new 45,000 sf academic facility to be located at the site of Willson Hall and a portion of the West Lot. As a result of curriculum changes at Wentworth, a need has been identified for a single academic building to house a number of disciplines, including the new biological engineering program. In order to meet the needs of its students and faculty, Wentworth developed a plan to locate the MpA Building in an area of the campus that is currently undeveloped in order to maintain the academic space in Kingman and Willson Halls and to accommodate a number of engineering disciplines in one contained location. The Project represents a net increase of approximately 24,000 gsf of academic space over the project described in the IMP. This modest increase in gsf and the change in location requires an amendment to the IMP.



**PROJECT LOCATION** 




**PROJECT LOCATION** 



**MASTER PLAN** 







SITE VIEWS



PARKER STREET VIEWS



Nelson Recreation Center



Watson Hall



Annex Central



Greek Orthodox Cathedral

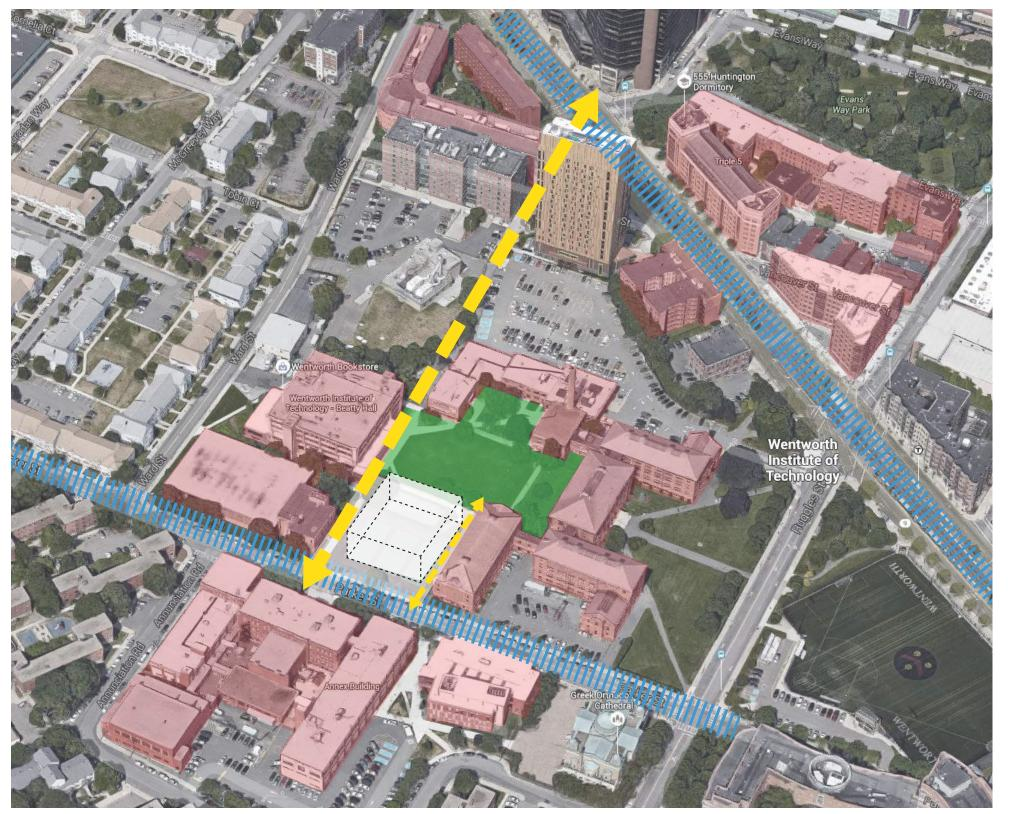
### **CAMPUS BUILDING PORTRAITS**



Beatty Hall



Wentworth Hall




# **URBAN + ARCHITECTURAL DESIGN GOALS**

- SCALE
- GATEWAY
- SHOWCASE

# • STREET AND QUAD DEFINITION

# **BUILDING DESIGN**




SCALE MASSING STUDIES









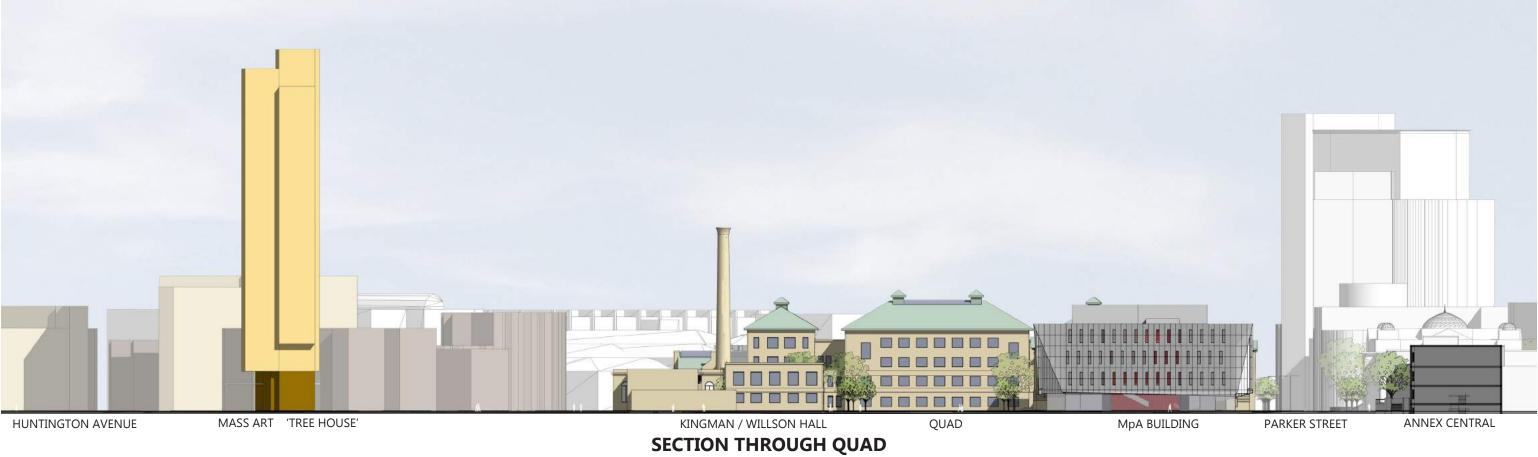








COMPACT 4-STORY VOLUME JOINING PARKER STREET AND QUAD

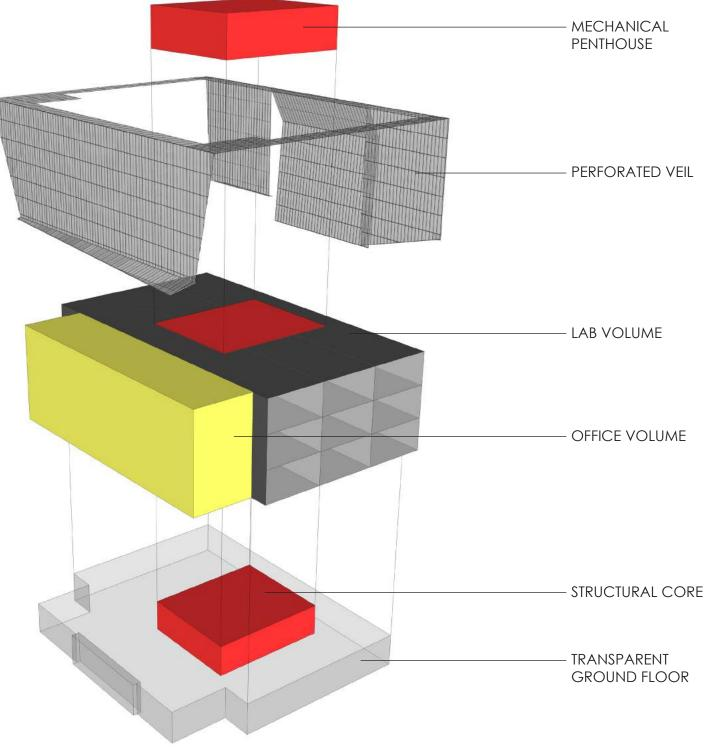


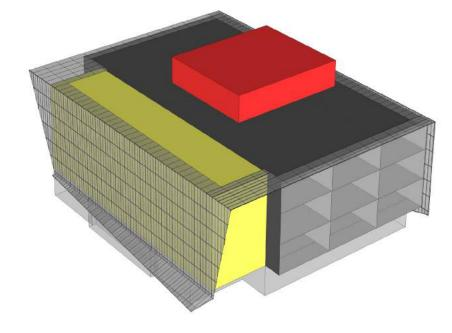
NELSON REC. CENTER 'PIKE' MpA BUILDING WATSON HALL WENTWORTH HALL

WENTWORTH INSTITUTE OF TECHNOLOGY MpA BUILDING

**PARKER STREET ELEVATION** 



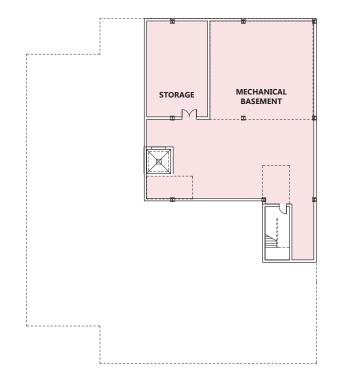




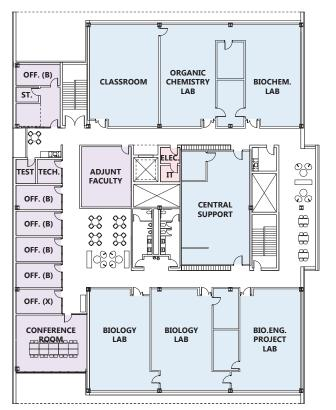
**AXON DIAGRAM** 



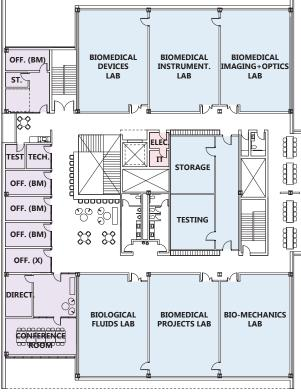
**GROUND FLOOR PLAN** 

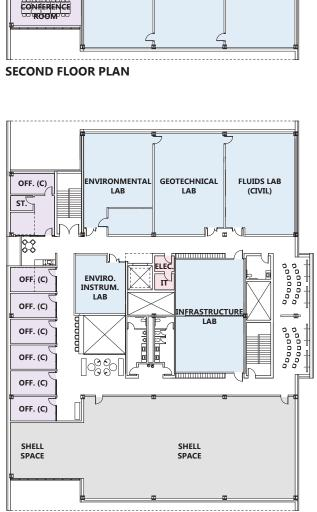


### **BASEMENT FLOOR PLAN**



THIRD FLOOR PLAN

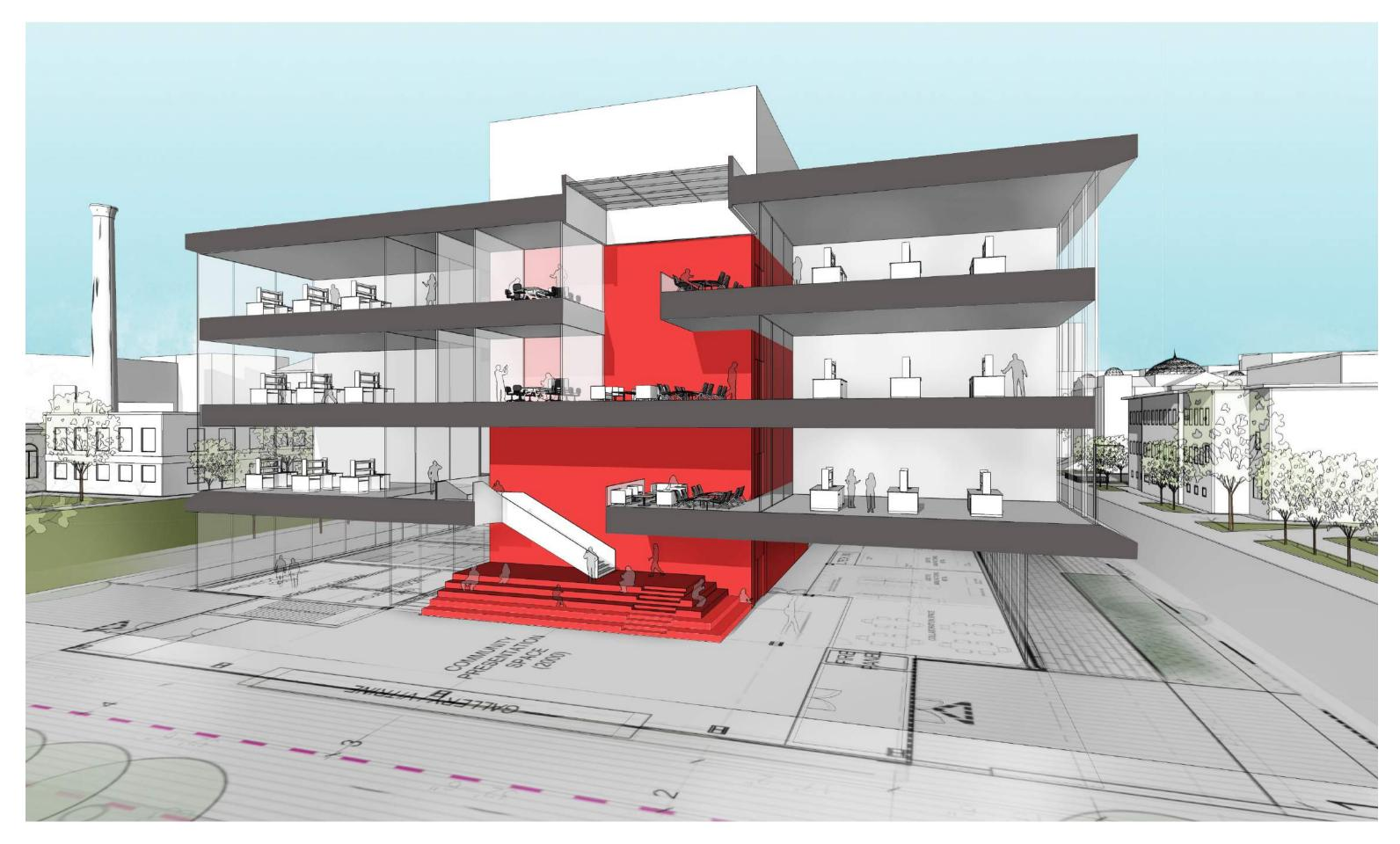




FOURTH FLOOR PLAN







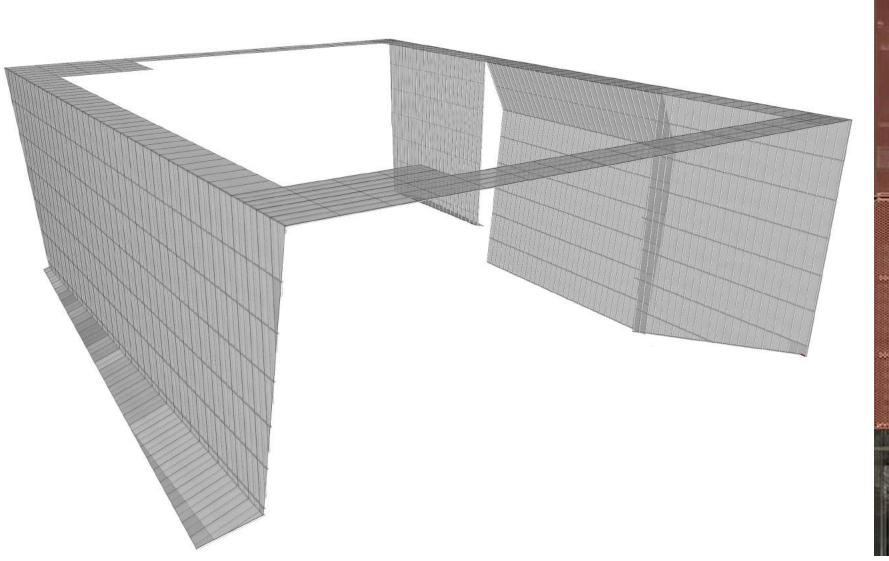
SECTION PERSPECTIVE




VIEW FROM PARKER STREET CROSSWALK




"PIKE" - VIEW LOOKING EAST






**EXTERIOR MATERIALS : VEIL** 



Simmons Hall / Steven Holl Architects



OSU Chiller Plant / LWA

WENTWORTH INSTITUTE OF TECHNOLOGY MpA BUILDING

DECEDENTS

**VEIL PRECEDENTS** 

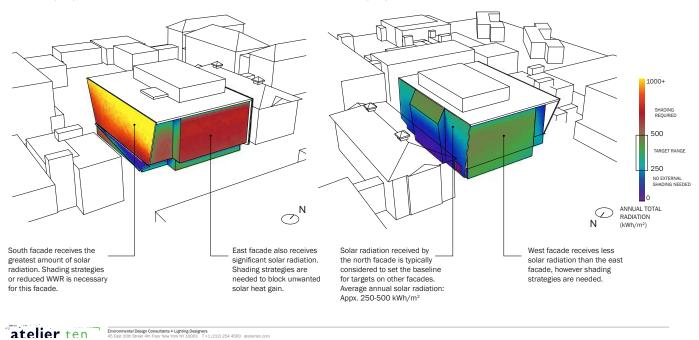


Synthon Laboratory Building / GH+A | Guillermo Hevia

### Preliminary Facade Shading and Solar Radiation Study 8385 Wentworth Institute of Technology Multi-purpose Academic Building, December 6, 2016

### AVERAGE ANNUAL INCIDENT SOLAR RADIATION, 8AM TO 6PM

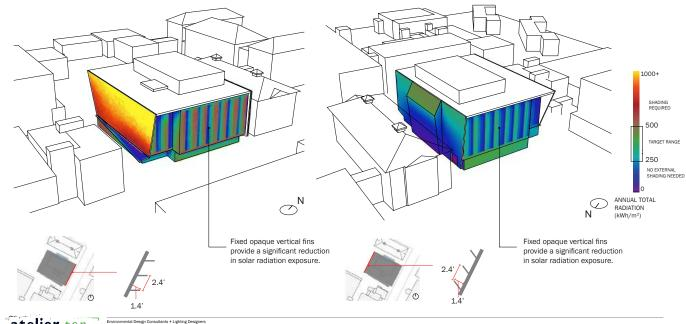
Southeast perspective



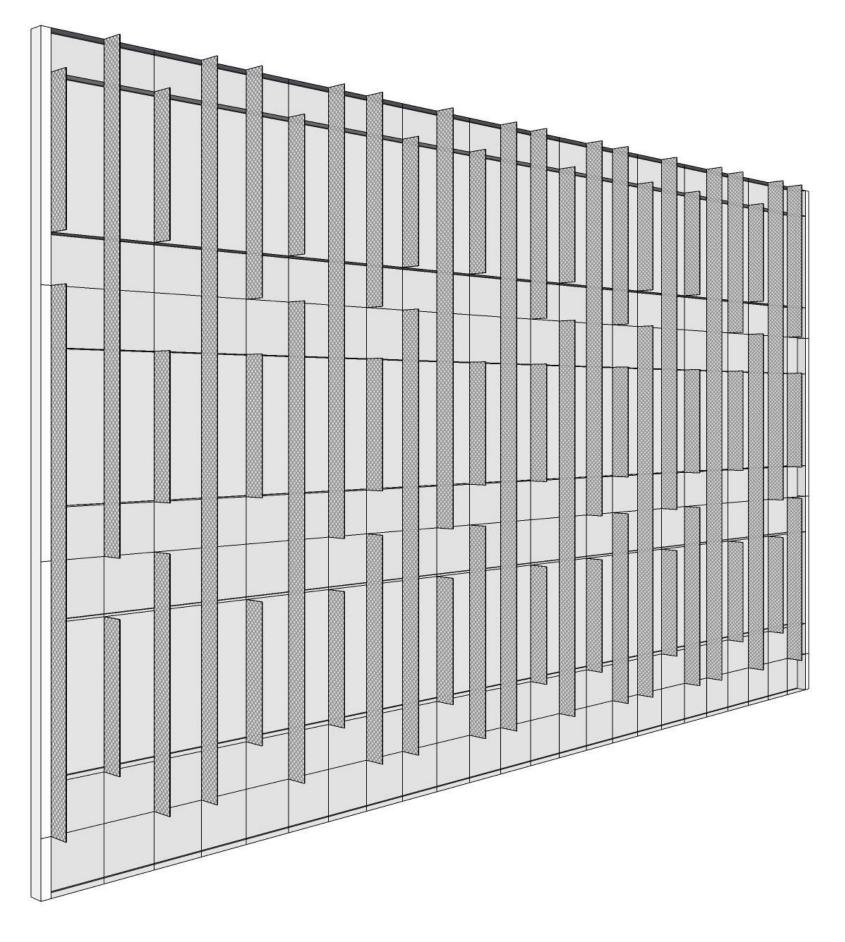
Preliminary Facade Shading and Solar Radiation Study 8385 Wentworth Institute of Technology Multi-purpose Academic Building, December 6, 2016

### AVERAGE ANNUAL INCIDENT SOLAR RADIATION, SAM TO 6PM WITH SHADING (Shading geometry is based on LWA's Sketchup model)

Southeast perspective



trivinonmental Design Consultants + Lighting Designers 45 East 20th Street 4th Floor New York NY 10003 T+1 (212) 254 4500 stellierten.com

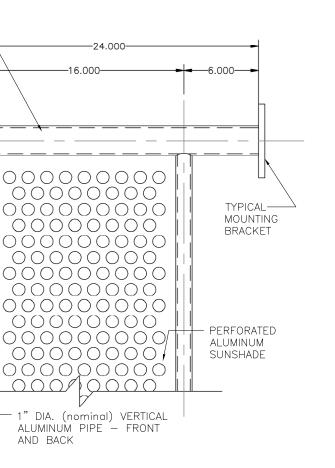


### Northwest perspective

### Northwest perspective



**FIN PRECEDENTS** 




2.000-





EAST ELEVATION



SOUTH ELEVATION

WENTWORTH INSTITUTE OF TECHNOLOGY MpA BUILDING

**ELEVATIONS** 



ANNEX CENTRAL



WEST ELEVATION



NORTH ELEVATION

WENTWORTH INSTITUTE OF TECHNOLOGY MpA BUILDING

**ELEVATIONS** 



VIEW FROM PARKER STREET / RUGGLES STREET



VIEW FROM IRA ALLEN



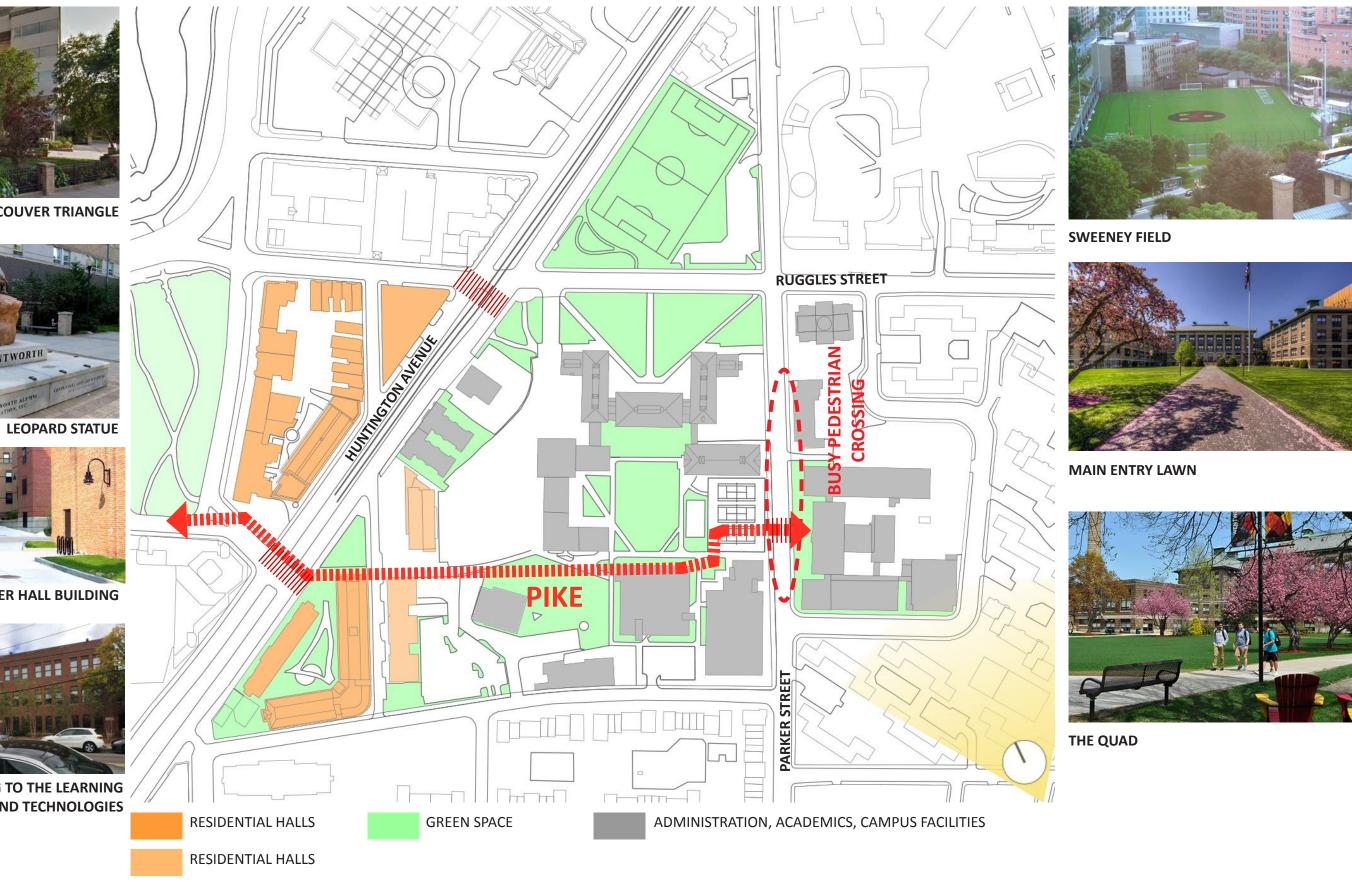
VIEW FROM PIKE / QUAD

# LANDSCAPE DESIGN

WENTWORTH INSTITUTE OF TECHNOLOGY MpA BUILDING



LANDSCAPE SITE ANALYSIS



HUNTINGTON VANCOUVER TRIANGLE





PARK AT BAKER HALL BUILDING



**BUSY CROSSING TO THE LEARNING INNOVATION AND TECHNOLOGIES** 

WENTWORTH INSTITUTE OF TECHNOLOGY MpA BUILDING

LANDSCAPE SITE ANALYSIS













LANDSCAPE PLAN






**PERSPECTIVE - PARKER STREET** 



**PERSPECTIVE - PARKER STREET** 



LANDSCAPE SITE ANALYSIS



**PERSPECTIVE - PIKE** 



**PERSPECTIVE - QUAD**