

Dock Square BCDC Meeting March 05, 2019

- The transformation of the 1970's Dock Square parking structure and surrounding sidewalks into a new residential community on the Greenway.
 - New pedestrian streetscape experiences
 - New Retail engaging the Greenway









ntec



Opportunity to create a "gateway" at corner of North St and Surface Rd and to enhance North St. with planting and seating.



Existing site wall holding back grade along North Street.



Clinton St. is barren and lacks green space and pedestrian amenities.

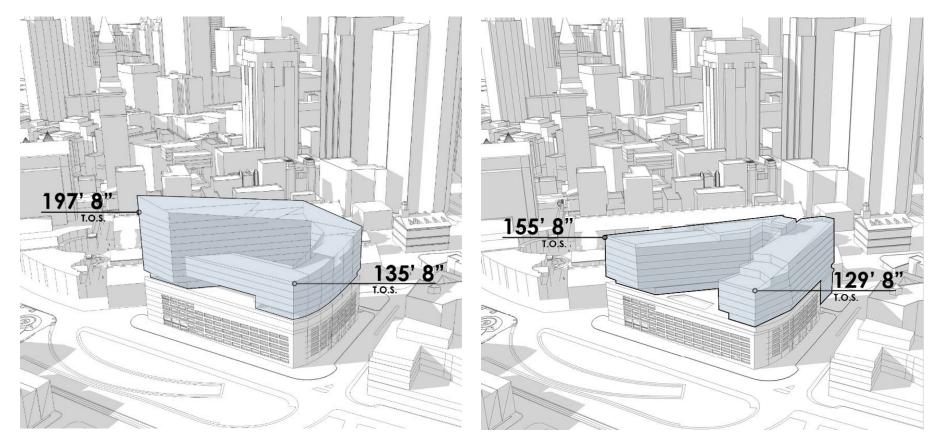


Surface Rd is a swath of concrete, often used as an active loading zone for tour buses.



Before and After


• Building height lowered from 197'-8" to 160'-0"



I. Project Improvements and Updates:

- Reduced height & Massing
- Removed vehicle drop-off under building
- Focused on public spaces and activation at 'nose' of the building
- Improved streetscape experience
 and added retail along Greenway
- Refined balance and connections between top and bottom of building language

Total: 520,000 GSF Residential : 250,000 GSF Unit Count: Up To 250 Parking: Up To 650 spaces Total Height: Up To 160'

























Previous Design Current Design







Thank You

THE REAL

MATTESON companies Lelly"

and a consequence of the





THE THE

1 10 22 10 1000

All in cases