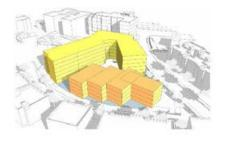




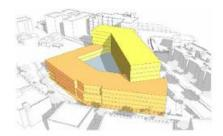


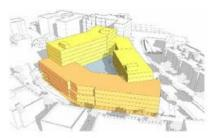


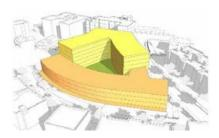
MASSING STUDIES

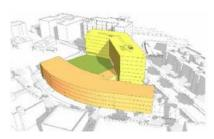


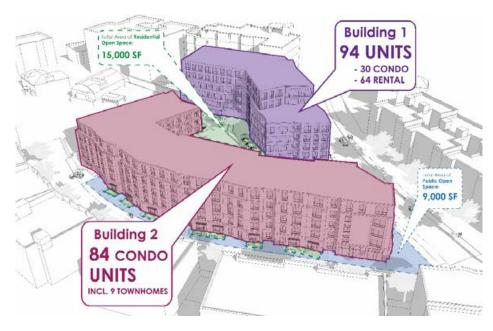












Building heights step down from Commonwealth.

Egremont façade broken up into vertical sections around townhome widths.





FLOOR PLANS



MT. HOOD ROAD

LOWER
PARKING LEVEL

UPPER PARKING LEVEL



FLOOR PLANS





TERRACE LEVEL

RESIDENTIAL LEVEL





























