From Smart Grid to Smart City EXPO Milano 2015 Best Practice

Valerio Vadacchino
Enel Global Infrastructure and Networks

05.25.2016Boston



Enel Today

Global Energy Networks



Enel Group

Capacity: **89.7 GW**End users: **61.2M**

1.9
MIn km of lines

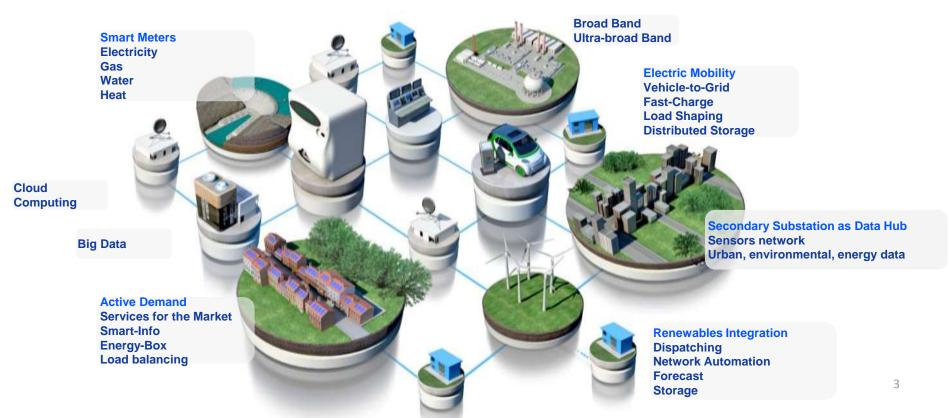
TWh
Distributed
Energy



Distribution System Operator as enabler

Energy Networks, Utilities and Urban Services





Enel Smart Cities

Projects in Italy, Spain, LATAM





Ciudade Inteligente Búzios

(2011-15, total budget 18,6 M\$)

More than 10,000 smart meters, led lighting, energy efficiency and customers awareness programme.



EXPO Milano 2015



(2013-15, total budget 7,8 M€)

Smart urban planning methodology study funded under FP7 programme.



Bari and Cosenza RES NOVAE

L'Aquila Smart City

(2013-16, total budget16.3 M€)

A brand new smart electric infrastructure

automation, e-mobility, led lighting.

for the city after 2009 earthquake: network

(2012-15, total budget 24 M€)

The project involves activities aimed at



research, modeling and experiment on demonstration scale a complex and dynamic system of advanced management of energy flows at the municipal level.

Florence REPLICATE

(2016-20, total budget 29 M€)

Horizon 2020 funding: ICT integrated systems for e-mobility, energy efficiency, smart water management and waste collection.



Santiago Smart City (2012-16, total budget 5,6 M\$)

Smart metering, smart home automation, water solar heating, PV generation, electric massive transportation, free Wi-Fi. Aimed to be "Smartest City in Latin America".

↑ GrowSmarter



Smart City Málaga (2009-13, total budget 31 M€)

Energy efficiency and RES integration: 20% of energy



Barcelona GrowSmarter (2015-19, total budget 25 M€)

Horizon 2020 funding: Energy Management e Low energy District projects, V2G and fast recharge e-mobility pilot initiatives.

Barcelona Smart City (2011-14, total budget 2 M€)

More than 1M smart meters.



EXPO Smart City

Enel Technologies





EXPO Smart City

Facts and Figures

- Innovative automatic grid control and fault detection systems for electricity distribution network management (75MW are required)
- 100 MV substations for pavilions
- Storage System and integration of RES
- EMS for Pavilions and Palazzo Italia
- 8,500 LED lighting fixtures
- 100 recharging stations for EV
- Operation Centre to monitor and control all the electrical infrastructures: interactive multimedia contents available both at Enel Pavilion and at Smart Grid Lab Milano Rubattino



Energy Management System (EMS)

Energy monitoring and forecasting





enel

Street Lighting Remote Control (ArchiLEDe)

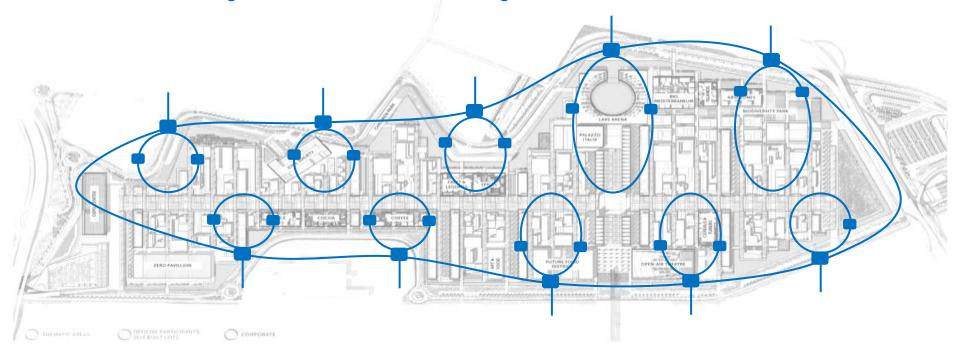
Luminous flux regulation

Electric Mobility
Management system (EMM)
Charging process supervision and control

The Smart Grid

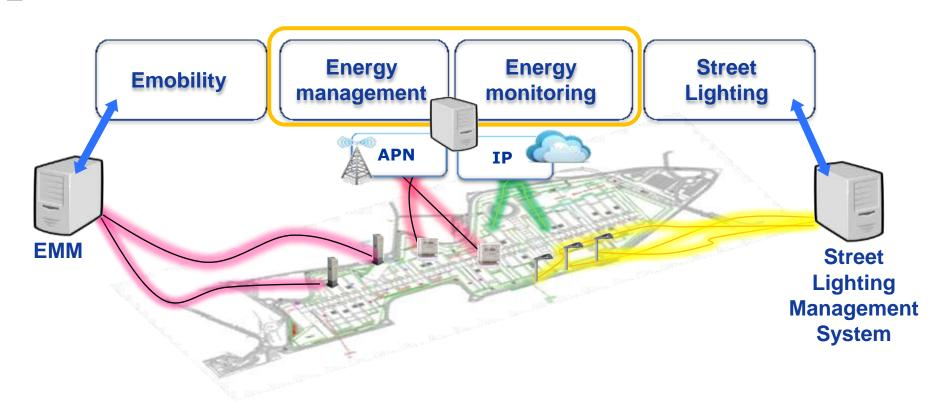


The services provided by Enel Distribuzione allow the Pavilions to be completely integrated with the meshed configuration of EXPO Smart Grid



Remote Control Systems





Energy Management System



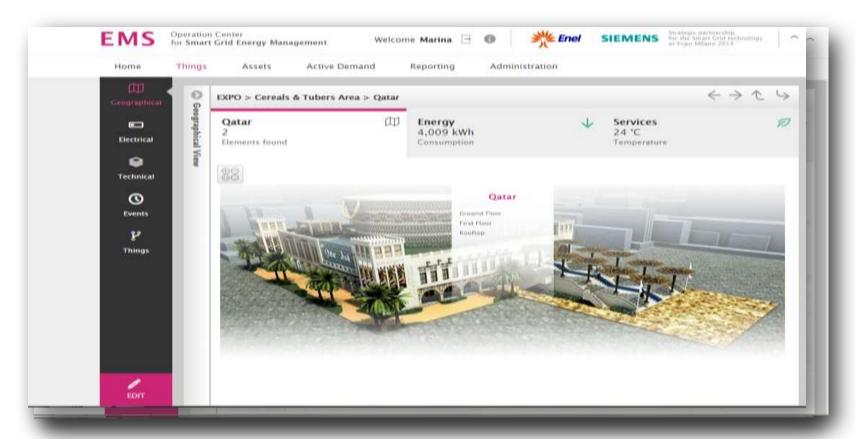
Monitoring, management and control of comfort (HVAC - Heating, Ventilation and Air Conditioning) and electrical loads

Smart management of energy produced by renewable power plants



Energy Management System





Smart Mobility





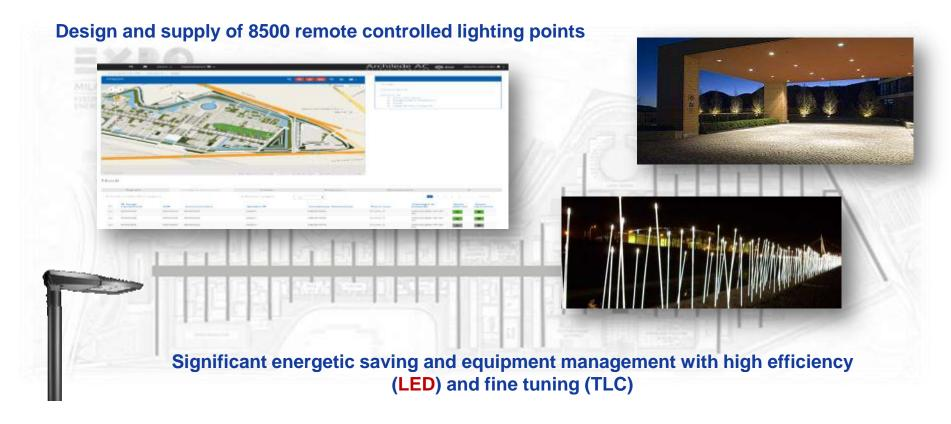







Smart Lighting

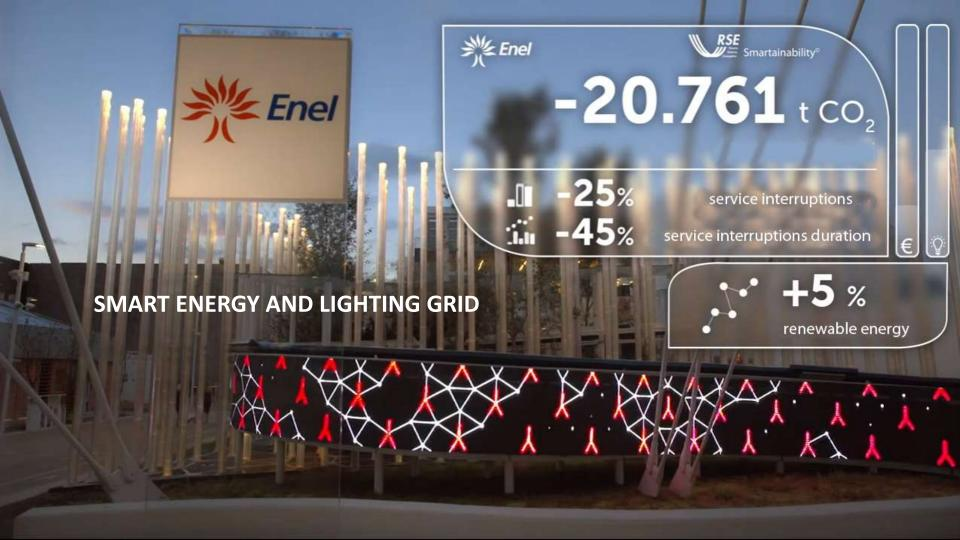




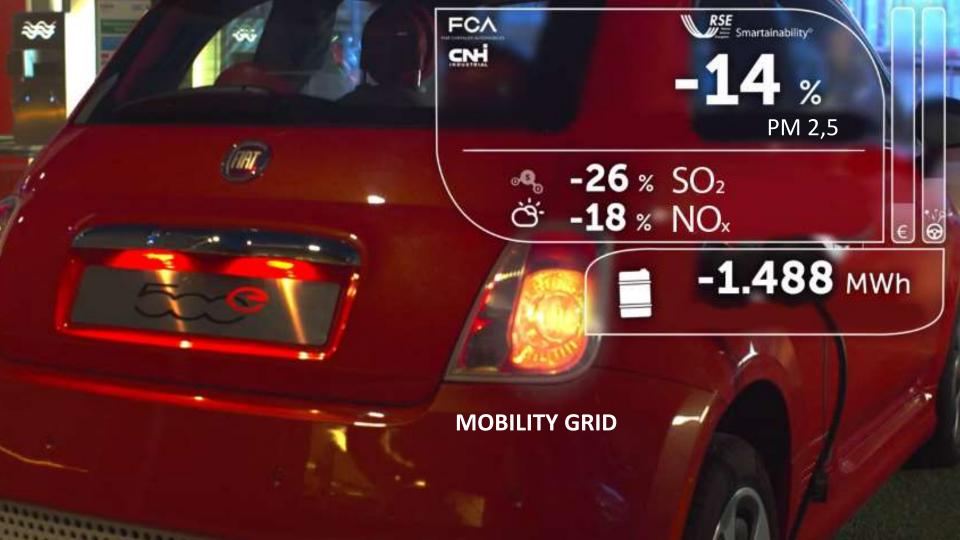
Project Governance and Stakeholders











From Smart Grid to Smart City EXPO Milano 2015 Best Practice

Thank you!

Valerio Vadacchino
Enel Global Infrastructure and Networks

05.25.2016Boston

