GREENWAY CONNECTOR:

FRANKFORT AND LOVELL STREETS TO OVERLOOK AT WOOD ISLAND MARSH

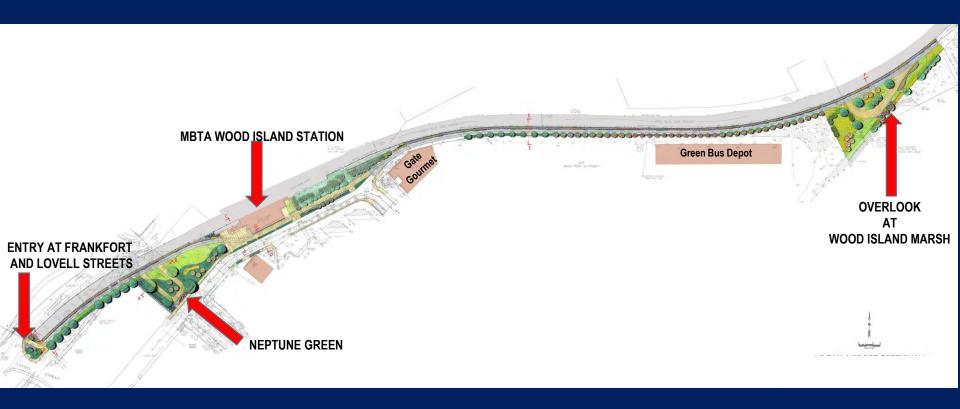


East Boston Park Connections

(Existing and Proposed)



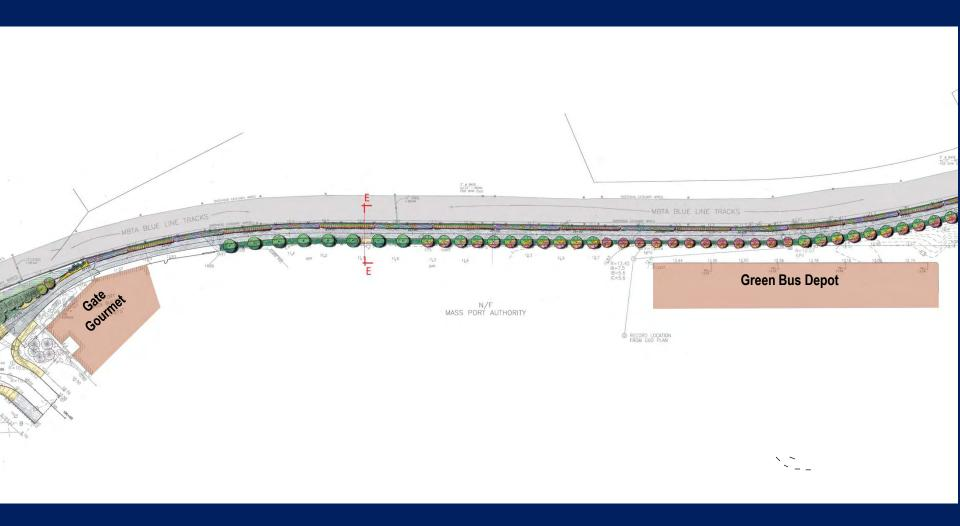
Greenway Connector: 60% Illustrative Plan (Frankfort/ Lovell to Overlook)



Greenway Connector: 60% Illustrative Plan (Frankfort Street to Gate Gourmet)



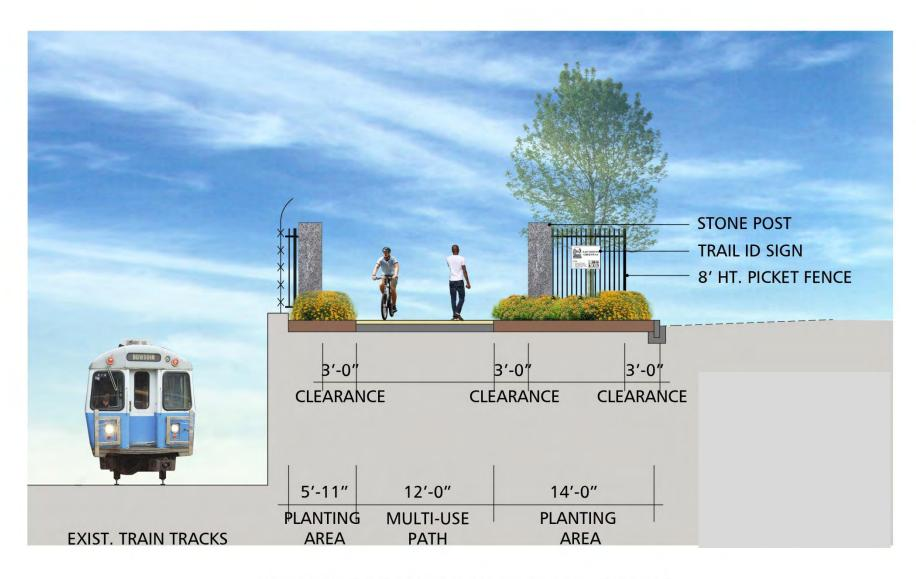
Greenway Connector: 60% Illustrative Plan (Gate Gourmet to Green Bus Depot)



Greenway Connector: 60% Illustrative Plan (Green Bus Depot to Overlook)



Greenway Sections: Entrance at Frankfort and Lovell Streets

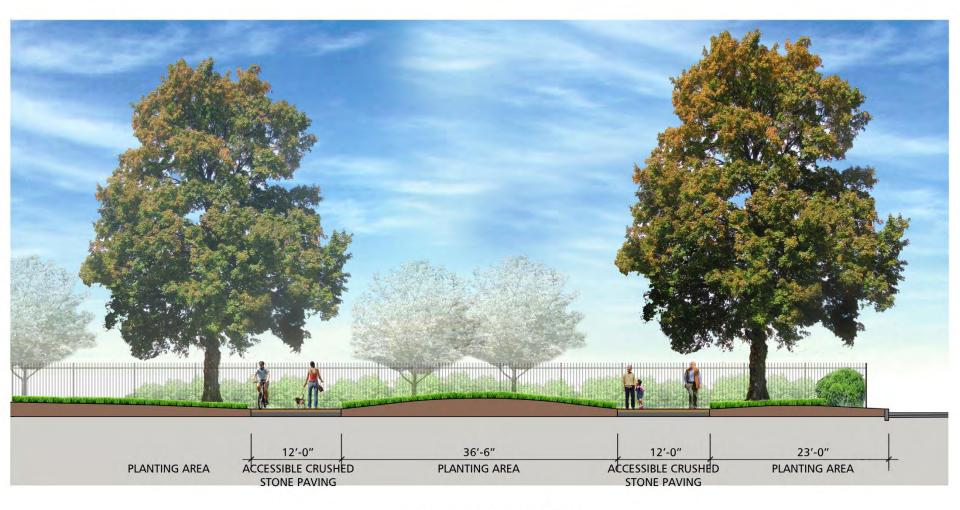


MULTI-USE PATH ENTRANCE CROSS SECTION

Greenway Area Enlargement: Neptune Green



Greenway Sections: Neptune Green Cross Section

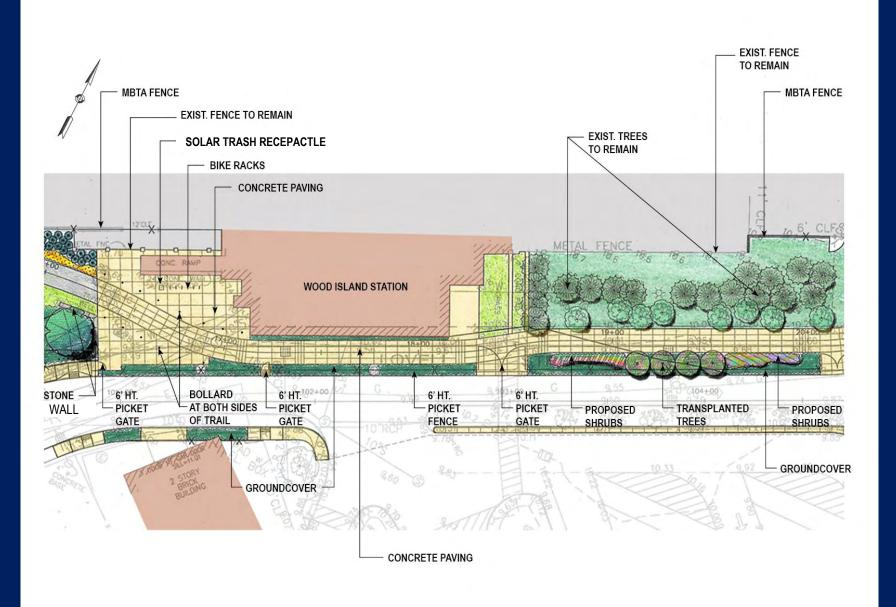


NEPTUNE GREEN CROSS SECTION

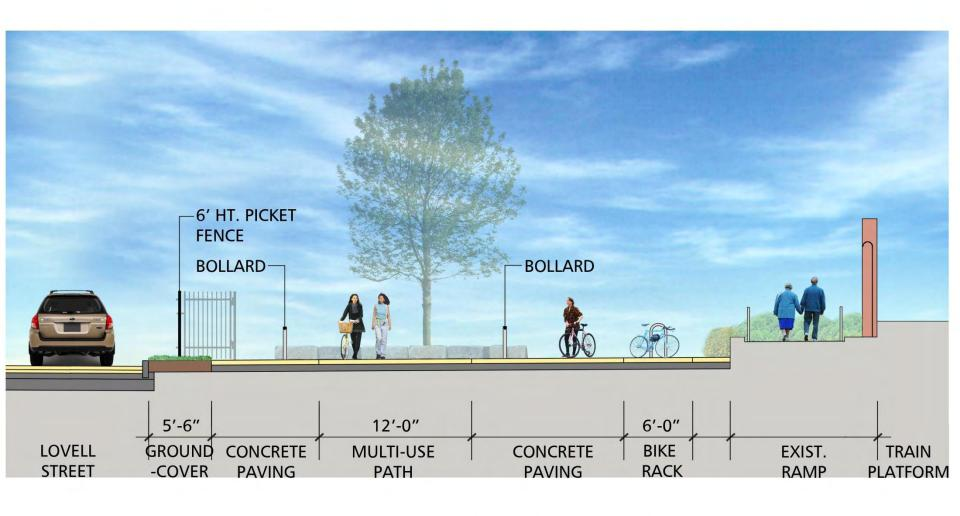
Greenway Perspective: Neptune Green



Greenway Area Enlargement: MBTA Wood Island Station Plaza

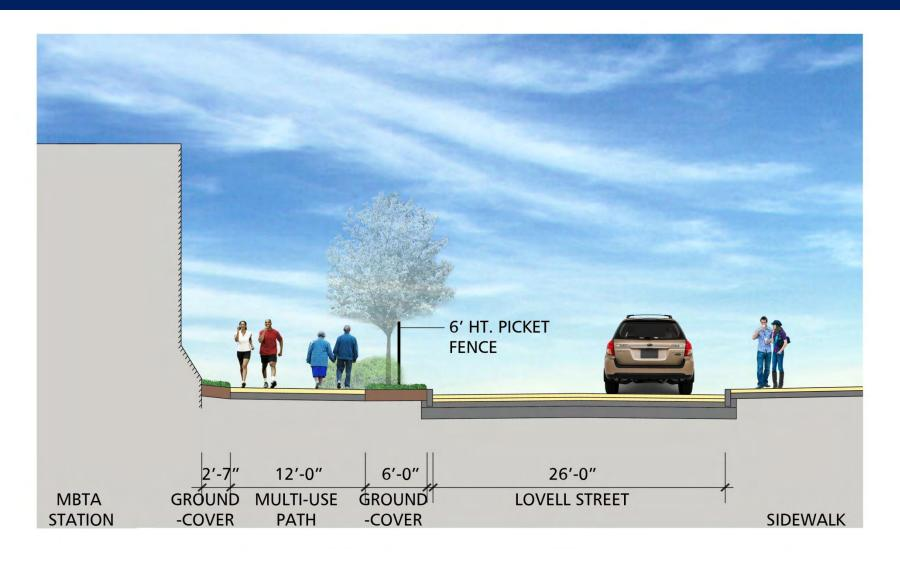


Greenway Sections: MBTA Plaza Section



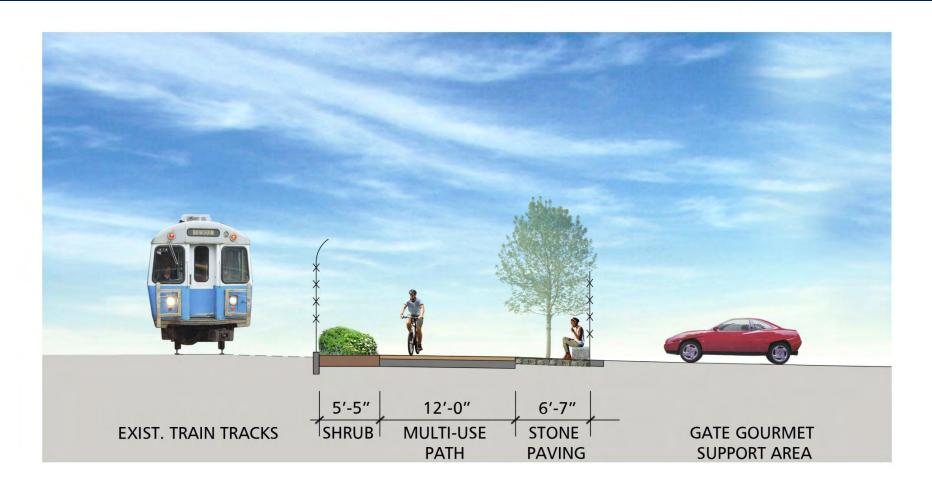
MULTI-USE PATH AT MBTA STATION CROSS SECTION

Greenway Sections: MBTA Wood Island Station



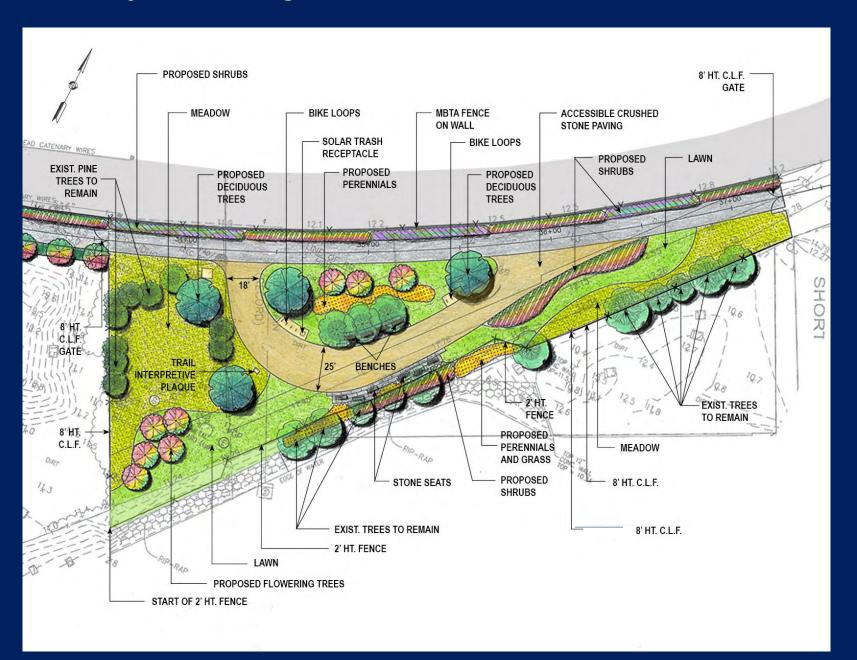
MULTI-USE PATH IN FRONT OF MBTA STATION CROSS SECTION

Greenway Sections: Typical Greenway Section

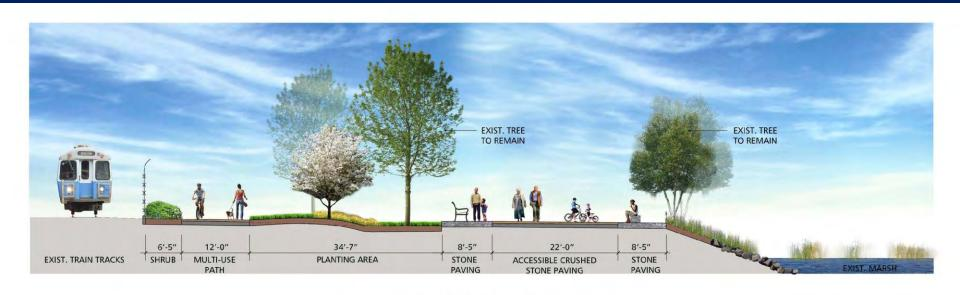


MULTI-USE PATH AT THE BACK OF GATE GOURMET SUPPORT AREA CROSS SECTION

Greenway Area Enlargement: Overlook at Wood Island Marsh

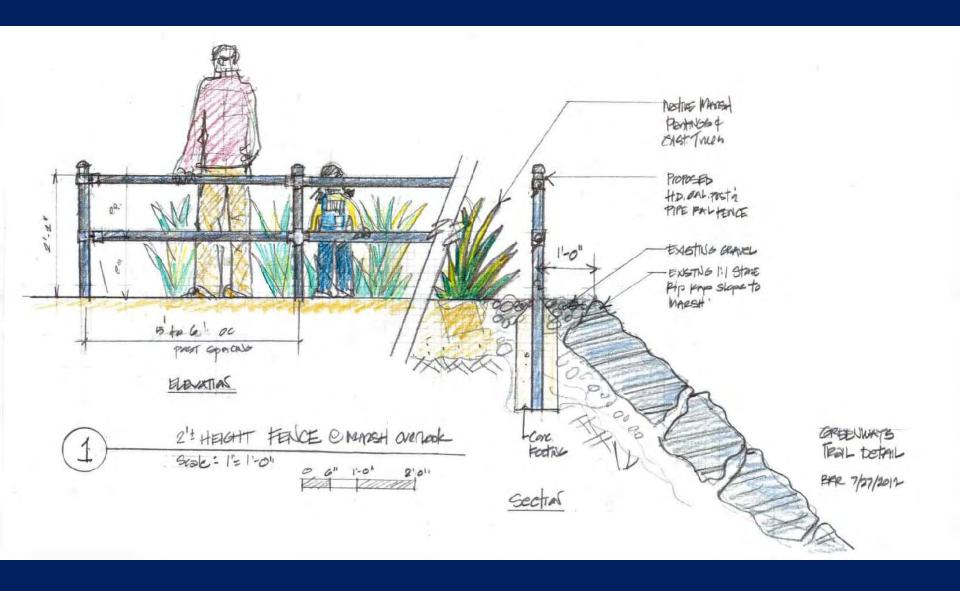


Greenway Sections: Overlook at Wood Island Marsh



MULTI-USE PATH AT MARSH OVERLOOK AREA CROSS SECTION

Greenway Sections: 2-FT high fence at Overlook



Greenway Perspective: Overlook at Wood Island Marsh



Fence Material: Picket Fences and Vinyl Coated Chain Link




6-feet high, Aluminum Picket Fence



6-feet high, Black-vinyl coated Chain link Fence with 1" mesh



8-feet high, Black-vinyl coated Chain link Fence with 1" mesh



MBTA Fence

Paving: ADA Crushed Stone, Bituminous Concrete, Scored Concrete



Cobblestone pavers under benches



Scored Concrete at MBTA Plaza and Frankfort Street



Flush stone near granite seating at Overlook



ADA crushed stone at Overlook



12 feet-wide bituminous concrete paved multiuse trail.

Seating: Benches and Granite Stones for Overlook at Wood Island Marsh



Bremen Street Park benches at Overlook



Granite blocks at overlook and Neptune Green

Site Furniture: Lighting, bike racks, bollards, and trash receptacles



Bremen Street Park lighting



Bike Racks at MBTA Plaza and Overlook



BigBelly Solar Compactor and Recycling



Bollards at MBTA Plaza

Interpretive Panels: Neptune Green and Wood Island Marsh Overlook





Interpretive Panel examples

Universal Signage: Symbols

Litter Disposal





Greenway Plantings: Evergreen ground covers and spring bulbs



Myrtle



Purpleleaf wintercreeper



Mount Hood White Daffidols

Greenway Plantings: Perennials, Ornamental Grasses, and Ferns



Greenway Plantings: Shrubs



Greenway Plantings: *Trees*





Briotti Red Horsechestnut



Cleveland Callery Pear



Columnar Sargent Cherry



Austrian Pine



Korean Stewartia in Fall



Korean Stewartia flowers

Greenway Plantings: *Trees (continued)*



Merrill Magnolia



Red Oak in fall



Merrill Magnolia



Zumi Crabapple



Winter king Hawthorn

City of Boston Narrow Gauge Connector to Constitution Beach

