Joint Task Force Meeting for

Corridor-wide Guidelines







HOMEWORK - Things to think about :

1. If you were asked to describe Dorchester Avenue to someone from out of town, what would you say?

2. If you could snap your fingers and change one thing about the way Dorchester Avenue looks, what would it be?








South Boston

- •Industrial
- •Narrow sidewalks
- Poor repair
- No relief













Andrew Square

• Wide asphalt


Challenging crossings

Orientation

Parking edges

No relief









North of Fields Corner

- Many vehicle-oriented uses
- Parking lot edges
- Narrow sidewalks







Fields Corner

Many vehicle-oriented uses

Parking lot edges

Narrow sidewalks

Many storefronts







North of Lower Mills


- More residences
- Park/institution edges
- Parking lot edges
- Many storefronts















Lower Mills

- Mix of scales
- Parking lot edges
- Narrow sidewalks
- More recent infrastructure













Corridor-Wide Guidelines

Why are corridor-wide guidelines important?

- A consistent look for the corridor strengthens the image of a district or neighborhood
- A coordinated palette of elements is more visually pleasing
- Guidelines allow for variations within a set of limits







Should we have a consistent look? Or, varied?

Consistency as a starting assumption

What elements are the most visible?

Street lighting, trees, sidewalk pavement

What is available in the standard City palette?

City provides maintenance, proven reliability, Wall fixtures













Inventory of Existing Elements

- Identify those design elements that are consistent along the length of Dorchester Avenue
- 2. Identify those elements that are specific to a particular location
- Note those elements that have been recently installed and are unlikely to change
- Understand the design and materials planned for Peabody Square







Arrangement of Elements

Elements, such as street lights, are placed frequently along entire corridor. This forms a continuous visual pattern



These elements may be:

- Identical
- Part of a Family style, color, materials









Arrangement of Elements

Elements, such as specialty paving, are placed along entire corridor at selected locations. This forms a periodic visual pattern



Similar to lighting, these elements may be:

- Identical
- Part of a Family style, color, materials
- Distinctly Different

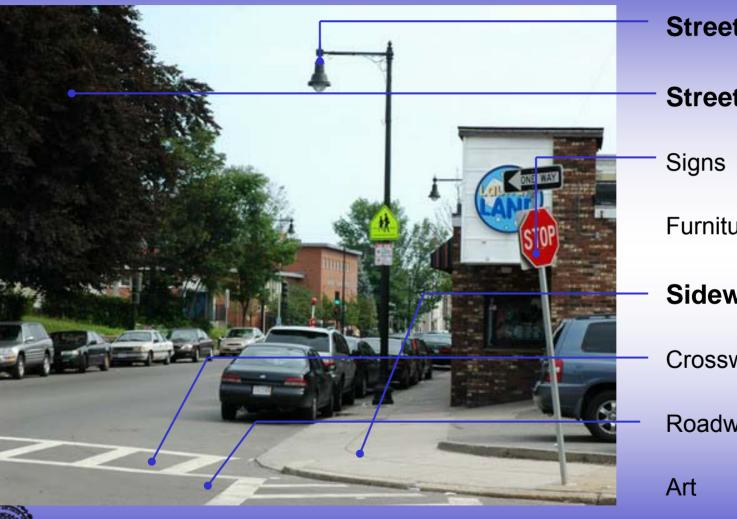






Range of Streetscape Elements

Primary - Secondary



Street lights

Street trees

Furniture

Sidewalk paving

Crosswalks


Roadway paving







Primary Element - Existing Streetlighting





Crook



Pendant



Acorn



Shoe box



Cobra

Family (style, color, material)

Metal with Black Finish









Primary Element – Sidewalk Paving







Predominately Concrete
















Secondary Element - Specialty Paving

Asphalt Pavers



Concrete Pavers



Variables

Material

Size & Shape

Family A

Color

Paving Pattern

Wire Cut Bricks



Family B



Halvorson Design Group












Sidewalk Paving Walkway and Feature Strip (activity centers)











Primary Element: Street Trees













Secondary Element: Pedestrian-scaled lighting



- Highlight pedestrian environment
- Dark sky friendly









Secondary Elements


Benches, Bollards, Crosswalks, Trash Cans, Etc.




Select to accompany primary elements

Art as alternative







Dorchester Avenue Transportation & Streetscape Improvements Action Plan

August 16, 2006

Other furnishings









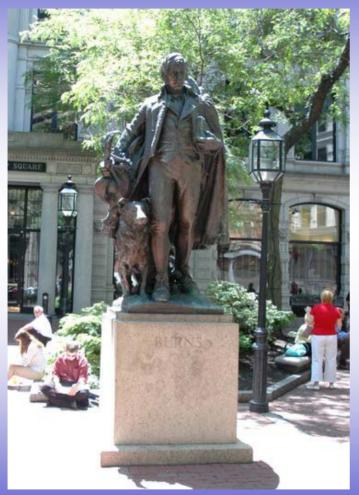






Art – Stand alone

Traditional



Contemporary









Art – Integrated














Banners









Other Issues - Parking lot buffers













Green space edges









End Product: a PALETTE

 Select style and location of primary elements first:

Streetlights, Sidewalk Pavement, Trees

- Select all other elements to complement the primary elements
- Set dimensional standards

Not much different than furnishing a room in your house...







RECOMMENDED PALETTE

Streetlights:

- New: Continuous pendant
- Limited space: Acorn
- Maintain the "family"














RECOMMENDED PALETTE

Sidewalk Pavement:

- High-quality concrete
- Accent strip where possible at activity centers













RECOMMENDED PALETTE

Street trees where possible

- Columnar and trimmed
- 4' clear sidewalk width maintained
- Address empty tree pits
- In islands and open space in commercial districts











End Product: a PALETTE

Other furnishings:

- Black-painted metal
- Wall bus shelters
- Landscapeforms benches
- Neighborhood signs and banners
- Arts at the nodes
- Edge and buffer standards













